

# Discover individual beauty in every woman...

Victoria Vynn



"Beauty is truth.
Truth is beauty."

- John Keats

Victoria Vynn™ – is an international brand of nail cosmetics, created for the beauty professional. It discovers and creates individual beauty in every woman, especially in their hands and nails. "Salon Quality" refers to the innovative formulas of the highest quality. Victoria Vynn's product offer is recommended for beauty salons, SPA facilities and demanding clients.

In the product portfolio, the brand has a wide range of colors of hybrid polishes, builder gels, builder bases, acrylic-gels, various decorative products, a wide selection of classic nail polishes, products for the regeneration and care of hands and nails. Victoria Vynn is also a team of experts in the field of training and courses for nail techs and brand devotees.

Victoria Vynn brand products are appreciated in many countries of the world and especially in Europe. Victoria Vynn brand belongs to the Vynn Group Sp. z o.o. company. Pharm Foot podologic brand is also a member of the group.

Victoria Vynn




## PURE CREAMY HYBRID SYSTEM

#### **CREAMY HYBRID POLISH**

The Pure Creamy Hybrid system comprises creamy hybrid polishes of excellent coverage and durability. It's a formula with a high safety index, free off an irritating smell and removable with cosmetic alcohol. A short and flat brush, designed especially for the Pure line of products, facilitates even application.

The system allows you to create ultra-thin hybrid manicures. Cured only in LED lamps.







#### **PURE CREAMY HYBRID COLOR**

8 ml

Creamy hybrid polishes with intense pigmentation. Wide range of colors – over 180.

#### **ADVANTAGES**:

- · Has self-levelling properties
- · Intense pigmentation and creamy consistency give unlimited possibilities of decorations
- · Exceptional coverage with 2 thin coats
- · Increased safety index
- · Without an irritating smell

#### PRODUCT FEATURES:

Consistency: thick, creamy
Dispersion layer: yes
Dissolves in acetone: yes

#### CURING:

Type of lamp: Led 48 W Curing time: 30-60 sec.

#### REMOVAL:

cosmetic alcohol, acetone, nail file, nail drill

#### PRO TIP:

Apply a thin coat to avoid color wrinkling.

Do not interrupt the full polymerization time.

Colors can be used for nail art and combined with other products. Extend the polymerization time with highly pigmented colors.





#### **PURE CREAMY HYBRID BASE**

Catalogue no: 330227 - 8 ml

A hybrid base dedicated for the Pure Creamy Hybrid system. Increases durability and adhesion of the hybrid manicure.

#### **ADVANTAGES**:

- · Thin coat retains the flexibility and interacts with the natural nail plate
- · Has self-levelling properties
- · Evens out and masks uneven nail plates
- · Increased safety index
- · Without an irritating smell

#### PRODUCT FEATURES:

Consistency: thin

Color: colorless

Type of nail plate: in good condition

Use: hybrid manicure

Extension: no

Overlay: no

Dispersion layer: yes

#### **CURING**:

Type of lamp: Led 48 W Curing time: 60 sec.

#### REMOVAL:

cosmetic alcohol, acetone, nail file, nail drill

#### PRO TIP:

Use Tape Bond to extend durability. Apply a thin coat.

Apply the base coat with precision.

Do not flood the cuticles.



#### **PURE CREAMY HYBRID TOP**

Catalogue no: 330228 - 8 ml

A hybrid top dedicated for the Pure Creamy Hybrid system. Protects the manicure, gives a GLASS NAILS effect.

#### ADVANTAGES:

- · Protects color
- Scuff resistant
- · Has self-levelling properties
- Increased safety index
- · Without an irritating smell

#### PRODUCT FEATURES:

Consistency: thin

Application: hybrid manicure

Final effect: shine

Dispersion layer: yes

Dissolves in acetone: yes

#### **CURING**:


Type of lamp: Led 48 W Curing time: 60 sec.

#### REMOVAL:

compress based on cosmetic alcohol or acetone, nail file, nail drill

#### PRO TIP:

Before curing the top, turn the client's hand upside down for a moment for a perfect line of light.



## **PURE CREAMY HYBRID**

#### APPLICATION

- 1. Prepare the natural nail plate: shape, gently buff, clean and degrease\*
- 2. Apply a thin coat of Pure Creamy Hybrid Base, cure for 30 sec.
- 3. Apply 2 thin coats of Pure Creamy Hybrid Color, cure each one for 30-60 sec.
- 4. Apply Pure Creamy Hybrid Top and cure for 60 sec.
- 5. Wipe the design with an alcohol-based liquid Duo Prep.

<sup>\*</sup> Use Tape Bond for extra durability



# Express yourself using color!



Check the complete palette of colors on the attached Color Chart or scan the QR code.

www.victoriavynn.com

Victoria Vynn

# **GEL POLISH**

**SYSTEM** 

#### **SOAK OFF**

The Gel Polish system comprises classic, durable hybrid polishes cured in UV and LED lamps.


The system contains bases and tops of different properties, durability and finish.

#### **EASY REMOVAL**

Is a base and top, created in a delicate formula for natural nails.

It maintains the flexibility and elasticity of the nail plate. It provides easy and safe removal, with an acetone-based compress, without the necessity of filing.

It's recommended for people who change their manicure regularly every 2 weeks.





#### **GEL POLISH COLOR**

8 ml

Gel Polish Colors are classic, durable hybrid polishes cured in UV and LED lamps.

#### ADVANTAGES:

- · Has self-levelling properties
- · Excellent adhesion to the base
- · Doesn't chip
- · Classic, flat brush
- · A large selection of shades and effects

#### **PRODUCT FEATURES:**

Consistency: medium-thick

Formula: polish gel

Dispersion layer: yes, of different magnitude

Dissolves in acetone: yes

#### **CURING:**

Type of lamp:

LED 48 W, curing time: 30-60 sec.

UV 36 W, curing time: 120 sec.

#### REMOVAL:

acetone, nail file, nail drill

#### **PRO TIP:**

Colors with a big dispersion layer may be wiped with a dry cotton swab. When dealing with colors



#### **GEL POLISH BASE SOAK OFF**

Catalogue no: 330108 - 8 ml

A hybrid base dedicated for the Gel Polish Soak Off system, completely soluble in acetone. It increases the durability and adhesion of hybrid manicures.

#### ADVANTAGES:

- · Has self-levelling properties and low viscosity
- Evens out the natural unevenness of the nail plate
- · Strengthens and protects the nails
- · Dissolves in acetone, does not require filing

#### **PRODUCT FEATURES:**

Consistency: medium-thick

Color: colorless

Type of nail plate: hard in good condition

Use: hybrid manicure

Extension: no

Overlay: no

Dispersion layer: yes

#### **CURING**:

Type of lamp:

LED 48 W, curing time: 60 sec.

UV 36 W, curing time: 120 sec.

#### REMOVAL:

acetone, nail file, nail drill

#### **PRO TIP:**

Use Tape Bond to extend durability. Apply a thin coat.

Apply the base coat with precision. Do not flood the cuticles



#### **GEL POLISH TOP SOAK OFF**

Catalogue no: 330109 - 8 ml

A hybrid top dedicated for the Gel Polish Soak Off system. Provides durability and shine to manicures.

#### **ADVANTAGES**:

- · Gives a beautiful shine
- · Easy to apply
- · Scratch and crack resistant
- · Has UV filters

#### PRODUCT FEATURES:

Consistency: medium-thick, self-levelling

Color: colorless

Use: hybrid, gel, acrylic-gel designs

Final result: shine Dispersion layer: yes Dissolves in acetone: no

#### **CURING**:

Type of lamp:

LED 48 W, curing time: 30-60 sec. UV 36 W, curing time: 120 sec.

#### REMOVAL:

nail file, nail drill

#### **PRO TIP:**

upside down for a moment for a perfect line of light. After filing the top you may remove the design with an acetone-based compress



#### **GEL POLISH TOP OH! MY GLOSS NO WIPE**

Catalogue no: 332382 - 8 ml; 332383 - 15 ml

A top for light cured designs, without a dispersion layer. Guarantees intense shine for up to 4 weeks.

#### ADVANTAGES:

- · Without a dispersion layer after curing in the lamp
- · Instant shine effect after curing, doesn't require wiping the dispersion layer
- $\cdot$  Top's transparent formula with perfect consistency adds a gloss finish to the design
- · OH! MY GLOSS Top does not turn yellow, doesn't become dull, doesn't crack or chip
- · Has a blue glow, gently illuminates the colors
- · For evening out of the nails surface and creating a perfect line of light
- · Perfect coat for use under metallic dust

#### PRODUCT FEATURES:

Consistency: medium-thick

Color: colorless

Use: hybrid, gel, acrylic-gel design

Final effect: super shine
Dispersion layer: no
Dissolves in acetone: no

#### CURING:

Type of lamp:

LED 48 W, curing time: 60 sec. UV 36 W, curing time: 120 sec.

#### REMOVAL:

nail file, nail drill

#### **PRO TIP:**

After curing the top wait approx. 30 sec. before applying care products: cuticle oil or cream



#### **GEL POLISH TOP MATT NO WIPE**

Catalogue no: 330619 - 8 ml

A hybrid top for light cured designs, without a dispersion layer. It provides an elegant effect of matte nails for up to 4 weeks.

#### ADVANTAGES:

- · Instant matte effect after curing
- · Does not scuff or crack
- · Does not start to shine with time
- · Does not get dirty

#### **PRODUCT FEATURES:**

Consistency: thin

Color: colorless

Use: hybrid, gel, acrylic-gel design

Final effect: matt

Dispersion layer: no

Dissolves in acetone: yes

#### **CURING**:

Type of lamp:

LED 48 W, curing time: 60 sec.

UV 36 W, curing time: 120 sec.

#### **REMOVAL**:

acetone, nail file, nail drill

#### **PRO TIP:**

Stir the top before use. Apply in a thin and even coat for an uniform effect. Recommended as a base for decorations such as: ombre, one-stroke.



#### **GEL POLISH TOP UNBLUE NO WIPE**

Catalogue no: 330896 - 8 ml; 331126 - 15 ml

A hybrid top for light cured designs, without a blue after glow, without a dispersion layer. Gives the nails a gloss effect for up to 4 weeks.

#### ADVANTAGES:

- · UNBLUE is the color of the manicure without a blue after glow
- · Does not change shades of hybrid polishes
- · Recommended especially for manicures with the use of dark colors
- · Instant shine effect after curing
- · Excellent coat for use under metallic dust

#### PRODUCT FEATURES:

Consistency: medium-thick

Color: colorless

Use: hybrid, gel, acrylic-gel design

Final effect: super shine Dispersion layer: no

Dissolves in acetone: no

#### CURING:

Type of lamp:

LED 48 W, curing time: 60 sec.

UV 36 W, curing time: 120 sec.

#### REMOVAL:

nail file, nail drill

#### **PRO TIP:**

After curing the top – wait approx. 30 sec. before applying care products: cuticle oil or cream. The dust should be rubbed into the warm top, 20 sec. into curing the top.



#### **GEL POLISH TOP MATT PEPPER NO WIPE**

Catalogue no: 331480 - 8 ml

Matt hybrid top with a "spice" effect - Fast decoration of nails with black, matt particles of irregular shapes. Without dispersion layer.

#### **ADVANTAGES**

- · Spreads perfectly and does not flood cuticles
- · Fast decoration of nails with black, matt particles
- · The perfect finish for color polishes
- · Does not start to shine with time, does not scuff or crack

#### **PRODUCT FEATURES:**

Color: colorless with black, matt particles

Use: hybrid, gel, acrylic-gel & nail art design

Final effect: matt with black, matt particles

Dispersion layer: no

Dissolves in acetone: yes

Consistency: medium-thick

#### **CURING:**

Type of lamp:

LED 48 W, curing time: 60 sec.

UV 36 W, curing time: 120 sec.

#### REMOVAL:

acetone, nail file, nail drill

#### **PRO TIP:**

Before use, the product shall be mixed.

Before removing manicure, the top shall be gently

mattified with a buffing block or with a nail file.



#### **GEL POLISH TOP PURPLE NO WIPE**

Catalogue no: 330783 - 8 ml

A hybrid top with a diamond dust special effect in pink-purple, without a dispersion layer.

#### ADVANTAGES:

- · A top with particles is perfect for masking any potential manicure unevenness
- · Instant SHIMMER effect after curing
- The perfect finish for color polishes and a French manicure
- · Without a matt effect, does not crack, chip or yellow

#### **PRODUCT FEATURES:**

Consistency: medium-thick

Color: colorless with pink and purple particles

Use: hybrid, gel, acrylic-gel design

Final effect: shine with shimmering pink-purple particles

Dispersion layer: no
Dissolves in acetone: no

#### CURING:

Type of lamp:

LED 48 W, curing time: 60 sec.

UV 36 W, curing time: 120 sec.

#### REMOVAL:

nail file, nail drill

#### **PRO TIP:**

Do not wipe top with cuticle oil directly after curing



#### **GEL POLISH TOP MULTICOLOR NO WIPE**

Catalogue no: 330784 - 8 ml

A hybrid top with shining multi-color particles, without a dispersion layer.

#### ADVANTAGES:

- $\cdot$  A top with particles is perfect for masking any potential manicure unevenness
- · Instant SHIMMER effect after curing
- The perfect finish for color polishes and a French manicure
- · Without a matt effect, does not crack, chip or yellow

#### **PRODUCT FEATURES:**

Consistency: medium-thick

Color: colorless with multi-color particles

Use: hybrid, gel, acrylic-gel design

Final effect: shine with sparkling multi-color particles

Dispersion layer: no
Dissolves in acetone: no

#### CURING:

Type of lamp:

LED 48 W, curing time: 60 sec. UV 36 W, curing time: 120 sec.

#### REMOVAL:

nail file, nail drill

#### **PRO TIP:**

Do not wipe top with cuticle oil directly after curing.



#### **GEL POLISH TOP GOLD MIRAGE NO WIPE**

Catalogue no: 331489 - 8 ml

Hybrid top with ridescent, ultra-thin petals glitters with all shades of gold with just a hint of green. Without dispersion layer.

#### ADVANTAGES:

- · Spreads perfectly and does not flood cuticles
- The perfect finish for color polishes
- · Top without matt effect, doesn't crack, chip or yellow

#### **PRODUCT FEATURES:**

Consistency: medium-thick

Color: colorless with multi-dimensional sparkling particles

Use: hybrid, gel & nail art design

Final effect: shine with shimmering gold-green particles

Dispersion layer: no
Dissolves in acetone: no

#### CURING:

Type of lamp:

LED 48 W, curing time: 60 sec.

UV 36 W, curing time: 120 sec.

#### REMOVAL:

nail file, nail drill

#### PRO TIP:

Make sure to mix the product before use.

color and then polymerize under LED 60 sec,

UV 120 sec. Before removing the manicure,

the top should be gently matted with a nail file.



#### **GEL POLISH TOP RED MIRAGE NO WIPE**

Catalogue no: 331490 - 8 ml

Hybrid top with ridescent, ultra-thin petals presents a typical ruby glitter, with a mix of warm and cool reflections. Without dispersion layer.

#### ADVANTAGES:

- · Spreads perfectly and does not flood cuticles
- · The perfect finish for color polishes
- · Top without matt effect, doesn't crack, chip or yellow

#### **PRODUCT FEATURES:**

Consistency: medium-thick

Color: colorless with multi-dimensional sparkling particles

Use: hybrid, gel & nail art design

Final effect: shine with shimmering red particles

Dispersion layer: no
Dissolves in acetone: no

#### **CURING**:

Type of lamp:

LED 48 W, curing time: 60 sec.

UV 36 W, curing time: 120 sec.

#### REMOVAL:

nail file, nail drill

#### **PRO TIP:**

Make sure to mix the product before use.

Apply the Mirage no wipe Top on top of the cure color and then polymerize under LED 60 sec,

UV 120 sec. Before removing the manicure,

the top should be gently matted with a nail file.



#### **GEL POLISH TOP GREEN MIRAGE NO WIPE**

Catalogue no: 331491 - 8 ml

Hybrid top with ridescent, ultra-thin petals contains sapphire shimmer in addition to shades of green. Without dispersion layer.

#### ADVANTAGES:

- · Spreads perfectly and does not flood cuticles
- The perfect finish for color polishes
- · Top without matt effect, doesn't crack, chip or yellow

#### PRODUCT FEATURES:

Consistency: medium-thick

Color: colorless with multi-dimensional sparkling particles

Use: hybrid, gel & nail art design

Final effect: shine with shimmering green - sapphire particles

Dispersion layer: no Dissolves in acetone: no

#### PRO TIP:

Make sure to mix the product before use.

Apply the Mirage no wipe Top on top of the cured color and then polymerize under LED 60 sec,

UV 120 sec. Before removing the manicure,
the top should be gently matted with a nail file.

#### CURING:

Type of lamp:

LED 48 W, curing time: 60 sec.

UV 36 W, curing time: 120 sec.

#### REMOVAL:

nail file, nail drill



#### **GEL POLISH TOP BLUE NIGHT NO WIPE**

Catalogue no: 331805 - 8 ml

A colorless hybrid top with shiny particles of various sizes and several shades of blue will enrich even the simplest manicure. It looks spectacular on dark colors of hybrid polishes.

Top for light-cured manicures, without a dispersion layer. Gives shiny nails for up to 4 weeks.

Cured in a UV and LED lamps.

#### **ADVANTAGES:**

- · Spreads perfectly and doesn't flood the cuticles
- $\cdot$  Perfect finish for colored hybrid polishes
- · No matting effect, doesn't crack, doesn't chip, does not turn yellow

#### **PRODUCT FEATURES:**

Consistency: medium-thick
Color: colorless, with blue particles
Application: hybrid and gel manicures,
as well as for nail art decorations
Final effect: shine with shimmering blue particles
Dispersion layer: no
Solubility in acetone: no

#### **CURING**:

Lamp type: LED 48 W, curing time: 60 s UV 36 W, curing time: 120 s

#### REMOVAL:

Nail file, nail drill

#### **PRO TIP:**

Do not apply cuticle oil immediately after curing.

Mix the product before use. Before removing
the manicure, the top should be buffed
with a nail file



#### **GEL POLISH TOP MILKY NO WIPE**

Catalogue no: 332000 - 8 ml

Hybrid top, classic, timeless milky shade of white. It perfectly evens out the shading in babyboomer manicures and camouflages manicure imperfections. Top for light-cured manicures, without a dispersion layer. Gives the effect of shiny nails for up to 4 weeks.

Cured in a UV and LED lamp.

#### **ADVANTAGES:**

- · Spreads perfectly and doesn't flood the cuticles
- · Eliminates manicure imperfections
- $\cdot$  No matting effect, does not crack, does not chip, does not turn yellow

#### **PRODUCT FEATURES:**

Consistency: medium-thick

Color: semi-transparent, with delicate color coverage

Use: hybrid, gel, polygel manicures

Final effect: shine
Dispersion layer: no
Dissolves in acetone: no

#### **CURING:**

Type of lamp: LED 48 W, curing time: 60 s UV 36 W, curing time: 120 s

#### **REMOVAL:**

Nail file, nail drill

#### **PRO TIP:**

Do not wipe the top coat with cuticle oil immediately after curing. Use the top in ge manicures / color bases to perfectly finish the manicure under the cuticles.



#### **GEL POLISH TOP NUDE NO WIPE**

Catalogue no: 332002 - 8 ml

Hybrid top in a subtle and natural shade of beige, a classic that goes with everything. Mani-no-mani is great for any occasion. Top for light-cured manicures, without a dispersion layer. Gives the effect of shiny nails for up to 4 weeks. Cured in a UV and LED lamp.

#### ADVANTAGES:

- · Spreads perfectly and doesn't flood the cuticles
- · Eliminates manicure imperfections
- · No matting effect, does not crack, does not chip, does not turn yellow

#### **PRODUCT FEATURES:**

Consistency: medium-thick

Color: semi-transparent, with delicate color coverage

Use: hybrid, gel, polygel manicures

Final effect: shine
Dispersion layer: no
Dissolves in acetone: no

#### **CURING**:

Type of lamp:

LED 48 W, curing time: 60 s UV 36 W, curing time: 120 s

#### REMOVAL:

Nail file, nail drill

#### **PRO TIP:**

Do not wipe the top coat with cuticle oil immediately after curing. Use the top in gel manicures / color bases to perfectly finish the manicure under the cuticles.



#### **GEL POLISH TOP PINK NO WIPE**

Catalogue no: 332001 - 8 ml

A hybrid top in a delicate and subtle shade of light pink will be an excellent proposition for a universal, very feminine manicure. Top for light-cured manicures, without a dispersion layer. Gives the effect of shiny nails for up to 4 weeks. Cured in a UV and LED lamp.

#### **ADVANTAGES:**

- · Spreads perfectly and doesn't flood the cuticles
- · Eliminates manicure imperfections
- · No matting effect, does not crack, does not chip, does not turn yellow

#### **PRODUCT FEATURES:**

Consistency: medium-thick

Color: semi-transparent, with delicate color coverage

Use: hybrid, gel, polygel manicures

Final effect: shine
Dispersion layer: no
Dissolves in acetone: no

#### **CURING:**

Type of lamp: LED 48 W, curing time: 60 s UV 36 W, curing time: 120 s

#### **REMOVAL:**

Nail file, nail drill

#### **PRO TIP:**

Do not wipe the top coat with cuticle oil immediately after curing. Use the top in ge manicures / color bases to perfectly finish the manicure under the cuticles.



#### **GEL POLISH SYSTEM SOAK OFF**

#### APPLICATION

- 1. Prepare the natural nail plate: shape, gently buff, clean and degrease.
- 2. Apply Tape Bond and wait around 30 sec.\*
- 3. Apply a coat of Gel Polish Base Soak Off, cure for 30-60 sec.
- 4. Apply 2 coats of Gel Polish Color, cure each one for 30-60 sec.
- 5. Apply Gel Polish Top Soak Off and cure for 60 sec.
- 6. Wipe the ready design with an alcohol-based liquid Cleaner Finish Manicure

<sup>\*</sup>In case of a difficult nail plate use Acid Primer.



#### **GEL POLISH HYBRID BASE EASY REMOVAL**

Catalogue no: 330242 - 8 ml

A hybrid base dedicated to the Gel Polish Easy Removal system, created in a delicate formula, natural nails friendly.

#### **ADVANTAGES**:

- · Has self-levelling properties
- Evens out the natural unevenness of the nail plate
- · Strengthens and protects the natural nail plate
- · Retains flexibility and elasticity of the nail plate
- · Easy to remove soluble in acetone, filing not required

#### **PRODUCT FEATURES:**

Consistency: varnish like, thin

Color: colorless

Type of nail plate: delicate, in good condition

Use: hybrid manicure

Extension: no

Overlay: no

Dispersion layer: yes

Dissolves in acetone: yes

#### **CURING**:

Type of lamp:

LED 48 W, curing time: 60 sec.

UV 36 W, curing time: 120 sec.

#### REMOVAL:

acetone, nail file, nail drill

#### PRO TIP:

Apply in a thin coat. Apply the base with precision. Do not flood the cuticles. Recommended for clients who like frequent changes and refreshing of their nail design.





#### **GEL POLISH HYBRID TOP EASY REMOVAL**

Catalogue no: 330243 - 8 ml

A hybrid top intended for finishing off the EASY REMOVAL design, it shines naturally and protects the manicure color.

#### **ADVANTAGES**:

- · Retains flexibility and elasticity of the nail plate
- · Preserves and protects hybrid manicures
- · Gives the manicure a natural shine
- · Removed without filing

#### **PRODUCT FEATURES:**

Consistency: thin

Color: colorless

Use: hybrid design

Final effect: natural shine

Dispersion layer: yes

Dissolves in acetone: yes

#### CURING:

Type of lamp:

LED 48 W, curing time: 60 sec.

UV 36 W, curing time: 120 sec.

#### **REMOVAL**:

acetone, nail file, nail drill

#### PRO TIP:

Before curing the top, turn the client's hand upside down for a moment for a perfect line of light.



#### **GEL POLISH STARTER SET**

Catalogue number: 332185

#### The set contains:

A SALON NAIL PREP

The product is used as the first step in all manicures. Degreases natural nails and increases manicure adhesion.

B GEL POLISH Tape Bond

An acid-free product that increases the adhesion of products to the natural nail plate. It perfectly bonds natural nails with the hybrid base.

GEL POLISH MEGA BASE Cold Pink

The universal hybrid base is ideal for apex construction, reconstruction and strengthening of the natural nail plate.

GEL POLISH 214 Merry Christmas

A classic hybrid polish in a timeless red color, which will be perfect not only for the holidays.

**E** GEL POLISH Top Unblue no wipe 8 ml

A hybrid top without a dispersion layer. Gives the nails a shine for up to 4 weeks. F USB LED LAMP

The 6 W mini LED lamp is intended for curing Hybrid polishes. It's equipped with 10 diodes and a timer that operates for 30 sec. The manicure is fully cured after 60 sec. The lamp is charged via a USB cable.

MINI NAIL BUFFER

Buffer block for matting the natural nail plate, has two grits: 100 and 180. Comfortable to use and safe for delicate cuticles around the nails.

H WOODEN STICK

A wooden stick, the two different tips are used to push back cuticles, the other to correct imperfections when applying products.

NAIL FILE
180/240 white crescent

File for natural nails. It has two grits: 180 and 240. It's long lasting and durable can be disinfected and gently washed.





# **GEL POLISH HYBRID EASY REMOVAL**APPLICATION

- 1. Prepare the natural nail plate: shape, gently buff, clean and degrease.
- 2. Apply a thin coat of Gel Polish Hybrid Base Easy Removal, cure for 30-60 sec.
- 3. Apply 2 coats of Gel Polish Color, cure each one for 30-60 sec.
- 4. Apply Gel Polish Top Easy Removal and cure for 60 sec.
- 5. Wipe the design with an alcohol-based liquid Cleaner Finish Manicure.



# Express yourself using color!



Check the complete palette of colors on the attached Color Chart or scan the QR code.

www.victoriavynn.com

Victoria Vynn

# **MEGA BASE**

**UV/LED SYSTEM** 


#### THE BASE IS THE BASICS! Begin with the Base!

The Mega Base system is a multi-functional, flexible and durable hybrid manicure.

The exceptional formula and properties of the MEGA BASE allow for the extension of the nail plate by up to 7 mm and for strengthening of the natural nail plate. Thanks to the thick and self-levelling consistency it allows for correct shaping of the nail plate and building up the apex.

The product is perfect for beginners and experienced nail techs. When used only with a Hybrid Top, the Mega Base gives the manicure a healthy and natural look.

Cured in a LED / UV lamp.
MEGA BASE UV / LED SYSTEM products
are soluble in acetone.





#### **MEGA BASE**

8 ml, 15 ml

A universal hybrid base recommended for apex construction, reconstruction and strengthening of the natural nail plate. Perfect for extending nails using a nail form (MEGA BASE transparent up to 7 mm, in colors 2-3 mm).

#### ADVANTAGES:

- · Increases durability and adhesion of design
- · Flexible, resistant to mechanical damage
- · Fills in all unevenness

- · Perfect for refills
- · Does not drip and does not flood the cuticles
- · Natural manicure with the use of base and top only

#### **PRODUCT FEATURES:**

Consistency: thick, self-levelling

Color: colorless and color shades

Type of the nail plate: any

Use: hybrid, gel, acrylic-gel design

Extension: yes, up to 7 mm with the Mega Base Clear,

2-3 mm with the colored versions of the Mega Base

Overlay: yes

Dispersion layer: yes

Dissolves in acetone: yes

#### **CURING**:

Type of lamp:

LED 48 W, curing time: 60 sec.

UV 36 W, curing time: 120 sec.

#### PRO TIP:

A colored Mega Base used under hybrid color polishes enhances their coverage. For the perfect adhesion and increased durability, we recommend using Tape Bond under the base. Mega Base can be used as a base under Build Gel, Mousse Sculpture Gel, Master Gel. A manicure using the Mega Base means fast work and time saved in the salon.

#### REMOVAL:

acetone, nail file, nail drill





Catalogue no: 330338 - 8 ml; 330813 - 15 m

transparent



# Mega Base

8 ml, 15 ml Cold Pink

Catalogue no: 330673 - 8 ml; 331811 - 15 ml

- semi-transparent
- pink
- natural manicure, French manicure, babyboomer





### Mega Base

8 ml, 15 ml Pink

Catalogue no: 330609 - 8 ml; 331812- 15 ml

- ▲ 80% color coverage
- pink
- natural manicure, French manicure, babyboomer







# Mega Base

#### 8 ml, 15 ml Nude

Catalogue no: 331531 - 8 ml; 331972- 15 ml

- ▲ 60% color coverage
- nude
- natural manicure, French manicure, babyboomer

# Mega Base 8 ml Lily Pink

Catalogue no: 331530

- ▲ 60% color coverage
- o pink with a hint of purple
- natural manicure, French manicure, babyboomer

# Mega Base

8 ml Blink Pink

- ▲ 50% color coverage
- opink with shimmering particles
- 🖈 natural manicure, French manicure, babyboomer







# Mega Base 8 ml Peachy Pink

Catalogue no: 332003

- 80% color coverage
- pastel peach
- \* pastel manicure, French manicure, ombre

# Mega Base

#### 8 ml Lemon

Catalogue no: 332004

- 80% color coverage
- pastel yellow
- \* pastel manicure, French manicure, ombre

# Mega Base

#### 8 ml Mint

- 80% color coverage
- pastel green
- \* pastel manicure, French manicure, ombre





# Mega Base

#### 8 ml Lavender

Catalogue no: 332006

- 80% color coverage
- pastel purple
- ★ pastel manicure, French manicure, ombre

# Mega Base

#### 8 ml Lilac

- 80% color coverage
- pastel pink
- ★ pastel manicure, French manicure, ombre







# Mega Base

#### 8 ml, 15 ml Milky White

Catalogue no: 331308 - 8 ml; 332329 - 15 ml

- 60% color coverage
- milky
- natural manicure, babyboomer

# **Mega Base**

#### 8 ml Beige

- semi-transparent
- O beige
- ★ natural manicure, French manicure, babyboomer



#### **MEGA TOP**

Catalogue no: 330417 - 8 ml

A hybrid top with the properties of a flexible protective layer, dedicated for the Mega Base System. Has a UV filter which protects against sun rays and increases protection against discoloring. Gives the design durability and high gloss.

#### **ADVANTAGES**:

- · Flexible and durable
- · Resistant to cracks and scratches
- · Has a stronger UV filter

#### **PRODUCT FEATURES:**

Consistency: medium-thick

Color: colorless

Use: hybrid, gel, acrylic-gel design

Final effect: shine
Dispersion layer: yes
Dissolves in acetone: yes

#### **CURING**:

Type of lamp: LED 48 W, curing time: 60 sec. UV 36 W, curing time: 120-180 sec.

#### REMOVAL:

acetone, nail file, nail drill

#### PRO TIP:

Before curing the top turn the client's hand upside down for a moment to obtain a perfect line of light. After curing the top wait for 60 sec. and remove the dispersion layer. For a super shine polish the top with a dry cotton swab.



# **MEGA BASE SYSTEM UV/LED**

## APPLICATION

- 1. Prepare the natural nail plate: shape, gently buff, clean and degrease.
- 2. Use Tape Bond and wait approx. 30 sec. In case of a difficult nail plate apply Primer acid.
- 3. Cut the form and adjust it to the free edge of the nail.
- 4. Apply the selected color of Mega Base to the form and the nail, create the skeleton and cure for 30 sec. Remove the form carefully.
- 5. Apply the second coat of Mega Base, build the apex, shape it. Cure for 60 sec.
- 6. Remove the dispersion layer with an alcohol based liquid. Correct the shape with a file, buff, clean and degrease.
- 7. Finish the planned design. Apply any hybrid polish and top. Cure every coat.



# Express yourself using color!



Check the complete palette of colors on the attached Color Chart or scan the QR code.

www.victoriavynn.com


Victoria Vynn

# **JUST BASE** UV/LED

#### Hybrid bases with pieces of foil.

A manicure with the use of Just Base and any hybrid top is a unique trend under the intriguing name of Lipgloss Nails. A lip gloss-inspired manicure is subtle, natural and fabulously beautiful at the same time. It matches any outfit and looks great on both long and short nails. This exceptionally delicate effect looks great on the bride's nails.

Cured in LED and UV lamp.





#### **JUST BASE**

8 ml

A hybrid base with pieces of foil. It can be used to strengthen and gently build up the natural nail plate. It provides a semi-transparent effect, creating a very delicate, shiny manicure. Cured in a UV and LED lamp.

#### **ADVANTAGES:**

- · Increases adhesion and durability
- · Flexible, resistant to mechanical damage
- · Fills in all unevenness of the nail plate
- Perfect for infills
- · Doesn't run and flood the cuticles
- · Natural manicure with the use of just a base and top coat

#### **PRODUCT FEATURES:**

Consistency: thick, self-leveling

Color: semi-transparent with a shiny flakes effect

Type of nail plate: any

Use: hybrid manicure

Apex construction: yes

Dispersion layer: yes

Soluble in acetone: yes

#### **CURING:**

Type of lamp:

LED 48 W, curing time: 60 sec.

UV 36 W, curing time: 120 sec.

#### **REMOVAL:**

acetone, nail file, nail drill

#### PRO TIP:

For perfect adhesion and longer manicure durability, use Tape Bond before applying a hybrid base. A hybrid top applied on Just Base will protect the shiny, natural manicure.







## **Just Base**

#### 8 ml Snowden

Catalogue no: 331798

- semi-transparent
- o milky white with pieces of foil in shades of pink and purple
- natural, shiny manicure

## **Just Base**

#### 8 ml Rosen


Catalogue no: 331800

- semi-transparent
- opink with pieces of gold foil
- natural, shiny manicure

## **Just Base**

#### 8 ml Frozen

- semi-transparent
- o milky pink with turquise glitter
- natural, shiny manicure



# **JUST BASE**

# APPLICATION

- 1. Prepare the natural nail plate: shape, gently buff, clean and degrease.
- 2. Apply Tape Bond and wait approx. 30 seconds \*
- 3. Apply Just Base, build the apex and shape. Cure for 60 seconds.
- 4. If necessary, wipe with an alcohol based liquid, correct the shape with a nail file, clean and degrease.
- 5. Apply a hybrid top and cure for 60 seconds.

<sup>\*</sup>in case of a difficult nail plate apply Acid Primer.


# **iQ NAIL POLISH**

#### **iQ COMPLEX**

is the basis of the intelligent formula of the iQ NAIL POLISH. It combines advanced film-forming polymers and plasticizers that increase flexibility.

This particular set of ingredients ensures long-lasting adhesion to the nail plate and extreme durability of all design layers - base, polish and top.

It guarantees a salon-quality manicure.





# **iQ NAIL POLISH**

9 ml

Classic nail polish.

#### **PRODUCT FEATURES:**

Intensive pigmentation of the polish allows for perfect coverage

Creamy formula

Spreads perfectly

Resistant to chipping and provides a durable manicure Color can be easily removed with nail polish remover Vegan formula with an iQ complex

Precise, fan shaped brush

#### PRO TIP:

The colors of the highly pigmented polish require precise application if imperfections remain after the first coat, wait until dry and apply another coat. Do not correct. iQ polishes can be used in several ways: with the iQ Base, on all hybrid bases and nails built with gel.

The color of iQ NAIL POLISH is to be always secured with the iQ Nail Polish Top.



# **iQ NAIL POLISH BASE**

Catalogue no: 330871 - 9 ml

Base used under classic nail polish.

#### PRODUCT FEATURES:

Ensures long-lasting adhesion of polish to the nail plate
Evens out the surface of the nail and perfectly binds with it
Protects the nail plate against discoloring
Dries fast
Vegan formula with an iQ complex
Precise, fan shaped brush



# **iQ NAIL POLISH TOP**

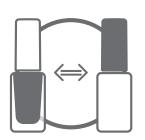
Catalogue no: 330872 - 9 ml

Top for classic nail polish.

#### PRODUCT FEATURES:

Perfectly protects the manicure for up to 10 days
Contains photo-initiators cured by natural light
Ensures high shine of the design
Protects color from discoloration
Protects the natural elasticity of nails
Top application on a completely dry polish color
Precise, fan shaped brush









#### **COLOR TO COLOR**

iQ Nail Polish colors are the equivalents of the most popular shades of Gel Polish Colors and Pure Creamy Hybrid Colors. Recommended for manicures and pedicures.

# **iQ NAIL POLISH**

## **APPLICATION**

- 1. Prepare the natural nail plate: shape, gently buff, clean and degrease.
- 2. Apply a coat of iQ NAIL POLISH BASE and let it dry completely.
- Apply a thin coat of the selected iQ NAIL POLISH color.Once dry, apply the second coat of color.
- 4. Secure the dry design with one coat iQ NAIL POLISH TOP and wait until it dries.
- 5. At the end of the treatment, rub a small amount of the 5 OILS COMPLEX.
- 6. Remove the design with any type of nail polish remover.



# Express yourself using color!



Check the complete palette of colors on the attached Color Chart or scan the QR code.

www.victoriavynn.com

Victoria Vynn

# BUILD GEL SYSTEM

#### THREE-PHASE GEL SYSTEM

Are you a fan of the gel method? Regardless of whether you want to build on a form, tips or want to strengthen the natural nail plate ... BUILD GEL is for you!

The self-levelling and flexible gel for building nails, thanks to its unusual properties, will ensure exceptional comfort of work. From now on, it will be quick and easy, and building the perfect C curve will not be a problem. We are convinced that our durable gels will meet your expectations.





## **BUILD GEL UV/LED**

15 ml, 50 ml, 200 ml

Self-levelling and flexible gel for building nails. Designed to be built on a form, tips and to strengthen the natural nail plate. The properties of the gel ensure exceptional comfort of work: easy application with a brush, perfect construction of the C curve, quick and easy achievement of the desired shape. Cured in UV and LED lamps.

#### ADVANTAGES:

- · Self-levelling formula
- · Easy work with the product
- · Perfect adhesion
- · Flexible and durable design

#### **PRODUCT FEATURES:**

Type of system - 3-phase: base, gel, top Consistency: medium-thick, self-levelling

Type of nail plate: any

Use: gel nails construction

Extension: yes

Overlay: yes

Filling in grown out nails: yes

Dissolves in acetone: no

Dispersion layer: yes

#### **CURING:**

Type of lamp:

LED 48 W, curing time: 60 sec.

UV 36 W, curing time: 120-180 sec.

#### REMOVAL:

nail file, nail drill

#### PRO TIP:

Colors versus application recommendations:

- Colors 01, 03, 10 dedicated for the construction of the first layer, the so called skeleton.
- · Colors 04, 05, 06, 07, 08, 09, 11, 12, 13, 14 are perfect for the construction of the gel's second layer.
- · Colors 02, 12 recommended for a French manicure.
- Colors 06, 11, 13, 14 should be applied in a thinner layer and cured for longer.

Gels have the ability to regulate the consistency through temperature modification. Colors can be combined with each other, allowing for even more shades to be obtained.



#### **BUILD GEL**

#### **01 Totally Clear**

Catalogue no: 330129 - 15 ml; 330135 - 50 ml

Transparent, dedicated for the skeleton as well as the builder layer. Cures quickly and preserves the shape given during pressing for a long time. Recommended for the "louboutin" technique.



#### **BUILD GEL**

#### **04 Cover Nude**

Catalogue no: 330132 - 15 ml; 330138 - 50 ml

Slightly opaque, milky-peach, with 40% coverage, it's perfect for the application of the builder layer. To achieve the effect of natural nails you do not need to apply a color polish, just add shine with a top.



#### **BUILD GEL**

#### 02 Extremely White

Catalogue no: 330130 - 15 ml; 330136 - 50 ml

A warm shade of white with 100% coverage, recommended for construction French. Due to high pigmentation it requires a longer polymerization time.



#### **BUILD GEL**

#### **05 Cover Peach**

Catalogue no: 330133 - 15 ml; 330139 - 50 ml

The opaque, creamy shade of peach with 50% coverage is ideal for the application of the builder layer. To achieve the effect of natural nails you do not need to apply a color polish, just add shine with a top.



#### **BUILD GEL**

#### 03 Soft Pink

Catalogue no: 330131 - 15 ml; 330137 - 50 ml; 331274 - 200 ml

Transparent, light pink with 40% coverage, intended for the skeleton and the builder layer. Also recommended for babyboomer designs. It cures quickly and permanently maintains the shape given during pressing.



#### **BUILD GEL**

#### **06 Cover Blush**

Catalogue no: 330134 - 15 ml; 330140 - 50 ml

Opaque, caramel brown with 100% coverage, ideal for the application of the builder layer. It has excellent covering properties. To obtain the effect of natural nails you do not need to apply a color polish, just add shine with a top. After filling it has a shade of two tones lighter than in the package.



#### **BUILD GEL**

#### **07 Light Pink Rose**

Catalogue no: 330366 - 15 ml; 330369 - 50 ml; 331275 - 200 ml

Light, milky pink with 40% coverage, recommended for the application of the builder layer and perfect for babyboomer desigs. To achieve the effect of natural nails you do not need to apply a color polish, just add shine with a top.



#### **BUILD GEL**

#### 10 Pink Glass

Catalogue no: 330772 - 15 ml; 330777 - 50 ml

Transparent with a pink glow, ideal for the construction of the skeleton as well as the application of the builder layer. It cures quickly and permanently maintains the shape given during pressing.



#### **BUILD GEL**

#### **08 Pink Cover**

Catalogue no: 330367 - 15 ml; 330370 - 50 ml; 331276 - 200 ml

Creamy pink with 60% coverage, recommended for the application of the builder layer, perfect for babyboomer designs. It has covering properties. To achieve the effect of natural nails you do not need to apply a color polish, just add shine with a top.



#### **BUILD GEL**

#### 11 Cover Powder Pink

Catalogue no: 330773 - 15 ml; 330778 - 50 ml; 332360 - 200 ml

A natural shade of powder pink with 100% coverage, recommended for the application of the builder layer. Especially recommended for construction french. It has excellent covering properties. To achieve the effect of natural nails you do not need to apply a color polish, just add shine with a top.



#### **BUILD GEL**

#### 09 Milky Peach

Catalogue no: 330368 - 15 ml; 330371 - 50 ml

Peach with 60% coverage, recommended for the application of the builder layer, perfect for babyboomer designs. It has covering properties. To achieve the effect of natural nails you do not need to apply a color polish, just add shine with a top.



#### **BUILD GEL**

#### 12 Cold White French

Catalogue no: 330774 - 15 ml; 330779 - 50 ml

A cool shade of snowy white with 100% coverage. Dedicated for the construction french. High pigmentation of the product requires thin layers and extended polymerization time.



#### **BUILD GEL**

#### 13 Cover Dusty Pink

Catalogue no: 330775 - 15 ml; 330780 - 50 ml

Natural shade of dirty pink with 100% coverage. Perfect for the application of the builder layer. Especially recommended for construction french. It has excellent covering properties. To obtain the effect of natural nails you do not need to apply a color polish, just add shine with a top.



#### **BUILD GEL**

#### 15 Milky White

Catalogue no: 331817 - 15 ml; 331819 - 50 ml

Milky white shade with 80% coverage. Perfect for the application of the builder layer. Especially recommended for construction french and babyboomer designs. It has excellent covering properties.



#### **BUILD GEL**

#### 14 Cover Candy Rose

Catalogue no: 330776 - 15 ml; 330781 - 50 ml

Natural shade of pink with 90% coverage. Perfect for the application of the builder layer. Especially recommended for construction french and babyboomer designs. It has excellent covering properties. To achieve the effect of natural nails you do not need to apply a color polish, just add shine with a top.



#### **BUILD GEL**

### **16 Delicate Rouge**

Catalogue no: 331818 - 15 ml; 331820 - 50 ml

Milky pink shade with 90% coverage, intended for the skeleton and the builder layer. Also recommended for babyboomer designs. It cures quickly and permanently maintains the shape given during pressing.



#### **BUILD GEL Base**

Catalogue no: 330141 - 15 ml

Build gel base. Increases durability and adhesion of build gel designs.

#### **ADVANTAGES**:

- · Increases the adhesion of build gel
- · Evens out the nail plate
- · Easy-to-apply consistency
- · Practical packaging with a brush

#### **PRODUCT FEATURES:**

Type of system - 3-phase: base, gel, top

Consistency: medium-thick

Color: colorless

Type of nail plate: any

Use: gel design

Extension: no

Dissolves in acetone: no

Dispersion layer: yes

#### **CURING**:

REMOVAL:

Type of lamp:

nail file, nail drill

LED 48 W, curing time: 60 sec.

UV 36 W, curing time: 120 sec.

#### PRO TIP:

Rub a thin layer of the base into the nail plate and cure in a lamp.



## **BUILD GEL Top**

Catalogue no: 330142 - 15 ml

Top for Build Gel. Provides a spectacular shine and durability of the gel design. Cured in UV and LED lamps.

#### **ADVANTAGES**:

- · Guarantees a beautiful shine
- · Highly resistant to scuffing and scratching
- · Practical packaging with a brush

#### **PRODUCT FEATURES:**

Type of system - 3-phase: base, gel, top

Consistency: thick

Color: colorless

Use: gel and acrylic gel design

Final effect: super shine

Dispersion layer: yes

Dissolves in acetone: no

#### **CURING:**


Type of lamp:

LED 48 W, curing time: 60 sec.

UV 36 W, curing time: 120-180 sec.

#### REMOVAL:

nail file, nail drill



#### **BUILD GEL SYSTEM**

#### **APPLICATION**

- 1. Prepare the natural nail plate: shape, buff thoroughly, clean and degrease
- 2. Apply TAPE BOND and wait approx. 30 sec.\*
- 3. Apply a small amount of BUILD GEL Base, rub it into the nail plate with a gel brush, cure for 30 sec.\*\*
- 4. Cut the form and align it with the free edge of the nail.
- 5. Apply a small amount BUILD GEL on the form and the nail, create a skeleton and cure for 5-15 sec. Remove the form.
- 6. Apply the second layer of BUILD GEL build the apex and shape. Cure for 60 sec.
- 7. Wipe with an alcohol-based liquid, correct the shape with a file, buff, clean and degrease.
- 8. Finish off the planned design.\*\*\*
- \* In case of a problematic plate use acid PRIMER.
- \*\* BUILD GEL Base can be replaced with MEGA BASE or BOOST BASE. Always apply a small amount of the base and rub it to the nail plate.
- \*\*\* Apply any polish and hybrid top, cure every layer.





# Express yourself using color!



Check the complete palette of colors on the attached Color Chart or scan the QR code.

www.victoriavynn.com

Victoria Vynn

# MOUSSE SCULPTURE GEL

#### **NAIL ARCHITECTURE GEL WITH THIXOTROPY**

Mousse Sculpture Gel is a three-phase gel with a mousse-like thixotropy.

#### What is THIXOTROPY?

The thick consistency of the mousse has an unusual property of changing its viscosity under the influence of supplied energy. When applied on the nail its structure slightly thins. This process is called THIXOTROPY, or "liquid memory". This makes it easy to apply and to distribute evenly, can be formed and gently self-levels.





#### MOUSSE SCULPTURE GEL

15 ml, 50 ml

Great for extensions and construction of nails and strengthening the natural nail plate. The self-leveling gel formula significantly speeds up the pace of work in the salon, a properly and carefully made design reduces nail filing to a minimum. Recommended for quick correction and refilling of several nails at the same time. After curing in a UV or LED lamp, it becomes ultra-strong, hard and resistant to damage, but remains easy to work with. The product is perfect for nail techs of all skill levels.

#### ADVANTAGES:

- · Speeds up the work pace in the salon
- · Perfect for creating any shape and length of nails
- · Perfect for fast refilling
- · Allows you to correct several nails at the same time
- Easy to work with, does not drip and does not flood cuticles
- · May be used in the file-free technique
- The optimal polymerization viscosity minimizes the feeling of warmth when curing in the lamp
- · Acid-free product

#### **PRODUCT FEATURES:**

Type of system - 3-phase: base, gel, top

Consistency: thick

Type of nail plate: any

Use: gel nails building

Extension: yes

Overlay: yes

Filling in grown out nail: yes

Dissolves in acetone: no

Dispersion layer: yes

#### **CURING:**

Type of lamp:

LED 48 W, curing time: 60 sec.

UV 36 W, curing time: 120-180 sec.

#### REMOVAL:

nail file, nail drill

#### PRO TIP:

24 hours before using the product, remove the protective foil from the jar in order to obtain the optimal gel consistency. Do not mix the mass in the jar. It is best to refill the manicure every 3-4 weeks, after removing 80% of the previous gel mass. Do not exceed the recommended polymerization time.



# MOUSSE SCULPTURE GEL 01 Crystal Glass

Catalogue no: 331561 - 15 ml, 331067 - 50 ml

Colorless crystal, dedicated for construction of the skeleton.



# MOUSSE SCULPTURE GEL 04 Berry Blush

Catalogue no: 331564 - 15 ml, 331070 - 50 ml

Semi-transparent cool shade of pink with 60% coverage. Dedicated for building and for the skeleton as well as babyboomer designs.



# MOUSSE SCULPTURE GEL 02 Polar White

Catalogue no: 331562 - 15 ml, 331068 - 50 ml

Intense white with 100% coverage. Recommended for construction French. Apply in thin layers, extend the curing time to 120 sec.



# MOUSSE SCULPTURE GEL 05 Baby Pink

Catalogue no: 331565 - 15 ml, 331071 - 50 ml

Milky pink with 80% coverage. Dedicated for building and for the skeleton as well as babyboomer designs.



# MOUSSE SCULPTURE GEL 03 Coral Soft

Catalogue no: 331563 - 15 ml, 331069 - 50 ml

A semi-transparent, slightly peach shade with 30% coverage. Dedicated for building and for the skeleton as well as babyboomer designs.



# MOUSSE SCULPTURE GEL 06 Dirty Blush

Catalogue no: 331566 - 15 ml, 331072 - 50 ml

Dirty pink with 70% coverage. Dedicated for building and the skeleton as well as babyboomer designs.



#### **MOUSSE SCULPTURE GEL**

## APPLICATION

- 1. Prepare the natural nail plate: shape, thoroughly buff, clean and degrease.
- 2. Apply TAPE BOND and wait approx. 30 sec.\*
- 3. Apply a small amount of Base BUILD GEL, rub into the nail plate with a gel brush, cure for 30 sec.\*\*
- 4. Cut the form and align it with the free edge of the nail.
- 5. Apply a small amount Mousse Sculpture Gel to the form, create a skeleton and cure for 15-30 sec. Remove the form.
- 6. Apply the second layer of Mousse Sculpture Gel, build the apex and shape. Cure for 60 sec.
- 7. Wipe with an alcohol-based liquid, correct the shape with a file, buff, clean and degrease.
- 8. Finish off the planned design.\*\*\*

<sup>\*</sup> In case of a problematic nail plate use acid PRIMER.

<sup>\*\*</sup> BUILD GEL Base can be replaced with MEGA BASE or BOOST BASE.

Always apply a small amount of the base and rub it into the nail plate.  $\label{eq:planet}$ 


<sup>\*\*\*</sup> Apply any polish and hybrid top, cure every coat.

# BOTTLE GEL ONE PHASE

#### **ONE PHASE BOTTLE GEL**

Cure in UV and LED lamps.

One-phase gel in a bottle for constructing, extending and hardening the natural plate and repairing damaged nails. Does not require a base coat. Provides the durability, high resistance and flexibility of hard gel. It works perfectly with the natural nail plate thanks to which the design does not break or crack. The self-levelling gel formula allows for construction using the "one drop" file-free method.





#### **BOTTLE GEL One Phase**

15 ml

One-phase gel in a bottle, without the use of a base coat.

#### ADVANTAGES:

- Quick and easy construction and extension of nails using nail forms and tips.
- · Cuts short the service time in the salon even by up to 30%.
- · Perfectly smoothes uneven nail plates.

- · Doesn't let air enter, doesn't yellow.
- · Acid-free with a high safety index.
- · Burning sensation is minimized during curing of the gel.
- · Practical packaging with a brush.

#### **PRODUCT FEATURES**:

Type of system: I phase, without the use of a base coat

Consistency: thick, self-levelling

Formula: acid-free, odourless

Color: colorless and color shades

Type of nail plate: in good condition, soft

Use: gel design

Extension: yes

Dissolves in acetone: no

Dispersion layer: yes

#### **CURING**:

Type of lamp:

LED 48 W, curing time: 60 sec.

UV 36 W, curing time: 120 sec.

#### REMOVAL:

nail file, nail drill

#### PRO TIP:

BOTTLE GEL One Phase is extremely easy to apply. It's also recommended for use as the first, thin coat under build gels and acrylic gels. Perfect for refilling designs in all light-cured systems. BOTTLE GEL is flexible after curing in the lamp. When creating a tunnel, leave it in the clamp until the mass has cooled down completely.



# Bottle Gel One Phase 15ml Crystal Clear

Catalogue no: 331017

transparent



## **Bottle Gel One Phase**

#### 15 ml Candy Pink

Catalogue no: 331613

- ▲ 60% color coverage
- pink
- natural manicure, French, babyboomer



## **Bottle Gel One Phase**

#### 15 ml Naked Nude

- semi-transparent
- beige
- natural manicure, French, babyboomer

#### **BOTTLE GEL ONE PHASE**

#### **APPLICATION**







# CONSTRUCTION AND EXTENSION WITH SHAPE CORRECTION:

- 1. Prepare the natural nail plate: shape, gently buff, clean and degrease.
- 2. Apply TAPE BOND and wait approx. 30 sec.\*
- 3. Cut the form and align it with the free edge.
- 4. Apply BOTTLE GEL to the form and the nail, shape the skeleton and cure for 10 sec. Remove the form.
- 5. Apply a thin layer of BOTTLE GEL to the nail, do not cure.
- 6. Add BOTTLE GEL, build the apex and shape, cure for 60 sec.
- 7. Wipe with an alcohol-based liquid, correct the shape using a 180/240 grit nail file, buff, clean and degrease.
- 8. Finish off the planned design.\*\*

# CONSTRUCTION AND EXTENSION USING THE NO FILE TECHNIQUE:

- 1. Prepare the natural nail plate: shape, gently buff, clean and degrease.
- 2. Apply TAPE BOND and wait approx. 30 sec.\*
- 3. Cut the form and align it with the free edge.
- 4. Apply BOTTLE GEL to the form and the nail, shape the skeleton and cure for 10 sec. Remove the form.
- 5. Correct the shape of the nail's free edge.
- 6. Apply a thin layer of BOTTLE GEL to the nail, do not cure.
- 7. Add BOTTLE GEL, build the perfect apex and shape. Cure.
- 8. Finish off the planned design.\*\*

# HARDENING / REBUILDING OF THE NATURAL NAIL PLATE:

- 1. Prepare the natural nail plate: shape, gently buff, clean and degrease.
- 2. Apply TAPE BOND and wait approx. 30 sec.\*
- 3. Apply a thin layer of BOTTLE GEL to the nail, do not cure.
- 4. Add BOTTLE GEL, build the apex and shape. Cure.
- 5. Finish off the planned design if the correction of the shape is not required. If correction of the shape is required wipe the nail with an alcohol-based liquid, correct the shape using a 180/240 grit nail file, buff, clean and degrease.\*\*
  6. Finish off the planned design.\*\*

<sup>\*</sup> In case of a difficult nail plate use acid PRIMER.

<sup>\*\*</sup> Apply any polish and hybrid top, cure every layer.

<sup>\*</sup> In case of a difficult nail plate use acid PRIMER.

<sup>\*\*</sup> Apply any polish and hybrid top, cure every layer.


<sup>\*</sup> In case of a difficult nail plate use acid PRIMER.

<sup>\*\*</sup> Apply any polish and hybrid top, cure every layer.

# MASTER GEL SYSTEM

#### **ACRYLIC-GEL SYSTEM**

Master Gel is an innovative system for extending and modelling nails! Master Gel, a **2-in-1** product that combines the advantages of acrylic and gel. Choose your favourite from amongst 11 brilliant colors and enjoy a highly durable and flexible nail design system with a stable consistency. Our Master of acrylic gels is reliable!





#### **MASTER GEL**

Master Gel is an innovative acrylic-gel system for nail design. Intended for the extension and modeling of nails on a nail form, natural strengthening and reconstruction of damaged nail plates. The plastic mass combines the best features of acrylic and gel, it does not solidify or harden during molding. It provides a durable and flexible manicure. The unique formula of the product guarantees comfort of work, full control over the product, without time pressure. Cured in UV / LED lamps.

#### ADVANTAGES:

- · Stable consistency without self-levelling properties.
- It speeds up the work time, can be applied to several nails at once.
- · Easy to apply and model.
- · Quick processing with a file, preferably 180/240 grit.

- · Minimized burning sensation.
- · Dust doesn't rise during filing.
- · Free of an irritating smell.
- · Perfect for 3D decorations.

#### PRODUCT FEATURES:

Type of system - 3-phase: base, acrylic gel, top

Consistency: very thick, without self-levelling properties

Type of nail plate: any

Use: acrylic gel nail extensions

Extension: yes

Dissolves in acetone: yes

Dispersion layer: yes

#### PRO TIP:

The consistency of the product does not change under the influence of the temperature of the surroundings. Perfect for the reconstruction of the nail plate in pedicure treatments. It facilitates the build and reconstruction of the damaged edge of the nail without the use of a nail form.

Master Gel designs can be refilled wiith the same product or Mega Base.

#### CURING:

Type of lamp:

LED 48 W, curing time: 60 sec.

UV 36 W, curing time: 120-180 sec.

#### REMOVAL:

nail drill, nail file, acetone



# MASTER GEL 01 Totally Clear

Catalogue no: 330547 - 60 g

Transparent, intended for the application of the builder layer and the skeleton. It clamps well and cures quickly in the lamp.



## MASTER GEL 02 Milky White

Catalogue no: 330553 - 60 g

Natural shade of white, slightly transparent. Intended for the skeleton and the application of the builder layer. Recommended for manicures in a natural shade, babyboomer and for a construction French. It perfectly underlines the color of the polish.



# MASTER GEL 03 Fully White

Catalogue no: 330548 - 60 g

Snow white with an excellent coverage. Especially recommended for construction french. Due to the strong pigmentation, the curing time in the lamp should be doubled. Not to be used for construction.



## MASTER GEL 04 Soft Pink

Catalogue no: 330549 - 60 g

Semi-transparent pink, intended for the skeleton and the application of the builder layer. Perfect for designs in a natural shade and to make a construction french. It beautifully enhances the colors of hybrid nail polishes in shades of pink.



## MASTER GEL 05 Cover Blush

Catalogue no: 330550 - 60 g

Opaque nude color in a shade of light beige. Intended for the skeleton and the application of the builder layer. Perfect for designs in a natural shade and to make a construction french. It beautifully enhances the colors of hybrid polishes.



# MASTER GEL 06 Cover Nude

Catalogue no: 330551 - 60 g

Opaque nude color in a shade of natural beige. Intended for the skeleton and the application of the builder layer. Perfect for designs in a natural shade and to make a construction french. It beautifully enhances the colors of hybrid polishes.



# MASTER GEL 09 Dirty Pink

Catalogue no: 330922 - 60 g

Opaque nude color in a shade of powder pink. Designed for the skeleton of the builder layer application. Perfect for designs in a natural shade and to make a construction french. It beautifully enhances the colors of hybrid polishes.



# MASTER GEL 07 Cover Beige

Catalogue no: 330920 - 60 g

Opaque nude color in a shade of natural beige. Intended for the skeleton and the application of the builder layer. Perfect for designs in a natural shade and to make a construction french. It beautifully enhances the colors of hybrid polishes.



# MASTER GEL 10 Milky Pink

Catalogue no: 330923 - 60 g

Gently covering nude color in a shade of milky pink. Intended for the skeleton and the application of the builder layer. Perfect for designs in a natural shade and for making a babyboomer and construction French. It beautifully enhances the colors of hybrid polishes.



# MASTER GEL 08 Cover Rose

Catalogue no: 330921 - 60 g

Opaque nude color in a shade of dirty pink. Designed for the skeleton and for the application of the builder layer. Perfect for designs in a natural shade and to make a construction french. It beautifully enhances the colors of hybrid polishes.





# **MASTER GEL** 11 Light Rose

Catalogue no: 330924 - 60 g

Covering nude color in a shade of delicate, light pink. Intended for the skeleton and the application of the builder layer. Perfect for designs in a natural shade, babyboomer and to make a construction french. It beautifully enhances the colors of hybrid polishes.



# **MASTER GEL** 14 Shimmer Pink

Catalogue no: 332332 - 60 g

A pale pink shade with pink-silver reflections. Intended for the construction of the skeleton and application of the building laver. Perfect for subtle wedding manicures and for creating a baby boomer and construction French.



# **MASTER GEL** 12 Sparkling Milk Shake

Catalogue no: 332330 - 60 g

A milky white, shiny with multicolored particles, Intended for the construction of the skeleton and application of the building layer. Perfect for subtle wedding manicures and for creating babyboomer and construction French.



# **MASTER GEL** 15 Glitter Peach

Catalogue no: 332333 - 60 g

Peach, with multicolored shine. Intended for the construction of the skeleton and application of the building layer. Perfect for subtle wedding manicures and for creating a baby boomer and construction French.



# **MASTER GEL** 13 Rose Shine

Catalogue no: 332331 - 60 g

A warm pink shimmering with pink and gold particles. Intended for the construction of the skeleton and application of the building layer. Perfect for subtle wedding manicures and for creating a baby boomer and construction French.





# Express yourself using color!



Check the complete palette of colors on the attached Color Chart or scan the QR code.

www.victoriavynn.com





# **MASTER GEL Base**

Catalogue no: 330588 - 8 ml

A base for acrylic gel with hybrid properties. It increases adhesion, evens the nail plate, prevents air from entering.

#### **ADVANTAGES**:

- · Increases adhesion
- · Evens the nail plate
- · Easy-to-apply consistency
- · Practical packaging with a brush
- To be used as a base for hybrid manicures

#### **PRODUCT FEATURES:**

Type of system - 3-phase: base, acrylic gel, top

Consistency: thin

Color: colorless

Type of nail plate: any

Use: under acrylic gel, hybrid designs

Extension: no

Dissolves in acetone: yes

Dispersion layer: yes

#### CURING:

Type of lamp:

LED 48 W, curing time: 60 sec.

UV 36 W, curing time: 120 sec.

#### **REMOVAL**:

nail drill, nail file, acetone

#### PRO TIP:

For the best manicure durability rub the base into the nail plate and cure.





# **MASTER GEL Top**

Catalogue no: 330589 - 8 ml

A top for finishing acrylic-gel manicures. Provides protection and gives a shine. It has a high resistance to scratching and scuffing. It can be used for hybrid manicures.

#### **ADVANTAGES**:

- · Resistant to scuffing and scratching.
- · It guarantees a beautiful shine.
- · Easy-to-apply consistency.
- · Practical packaging with a brush.

#### **PRODUCT FEATURES:**

Type of system - 3-phase: base, acrylic-gel, top

Consistency: thin

Color: colorless

Use: acrylic-gel and hybrid designs

Final effect: high shine

Dispersion layer: yes

Dissolves in acetone: yes

#### **CURING**:

Type of lamp:

LED 48 W, curing time: 60 sec.

UV 36 W, curing time: 120-180 sec.

#### REMOVAL:

nail drill, nail file, acetone

#### PRO TIP:

Secure the finished design with a top and cure it in a lamp. Remove the dispersion layer.



# **MASTER GEL Liquid**

Catalogue no: 330554 - 200 ml

Master Gel modeling liquid with a pleasant lime smell. It facilitates the application of the mass, gives it flexibility and the possibility of easy formation. It prevents the product from sticking to the brush.

#### ADVANTAGES:

- · Facilitates the formation of the MASTER GEL mass.
- · It prevents the product from sticking to the brush.
- $\cdot$  Does not activate the polymerization process.
- · It has a pleasant, non-irritating smell.
- · No monomers.

#### **PRODUCT FEATURES**:

Type of system - 3-phase: base, acrylic gel, top

Consistency: liquid

Color: colorless

Smell: lime

Use: MASTER GEL, acrylic gel designs

#### PRO TIP:

Work only with a damp (not wet) brush. The liquid must not flood the nail plate



# **MASTER GEL Brush & Spatula**

Catalogue no: 330600

A double-sided tool for the application of MASTER GEL acrylic-gel. Dosing the right amount of mass from the tube is made easier with spatula; and the brush with specially profiled bristles, after being soaked in liquid, enables precise application of the mass on the nails. Tool in an aluminum casing.

#### ADVANTAGES:

- · Convenient tool to use.
- · High quality of the materials used.
- · A brush with a specially profiled bristle shape.
- · Flexible and resilient brush bristles do not deform.
- · Spatula with an appropriate shape to cut the mass from the tube.

#### **PRODUCT FEATURES:**

Total tool length: 145 mm Spatula length: 33 mm Bristle length: 9 mm

#### PRO TIP:

Before cutting off a portion of the product from the tube, wet the spatula in Master Gel Liquid, the mass will not stick to the tool. After finishing work, clean the bristles of the brush and secure with the cap.



# **MASTER GEL SYSTEM**

### **APPLICATION**

- Prepare the natural nail plate: shape, thoroughly buff, clean and degrease.
- 2. Apply TAPE BOND and wait about 30 seconds.\*
- 3. Apply a small amount of MASTER GEL Base, rub into the nail plate with a gel brush, cure for 30 sec.\*\*
- 4. Cut the form and adjust it to the free edge of the nail.
- 5. Apply a small amount of MASTER GEL to the form and nail, create a skeleton and cure for 10-30 seconds. Remove the form.
- 6. Apply the second layer of MASTER GEL, build an apex and shape. Cure for 60 seconds.
- 7. Wipe with an alcohol-based liquid, correct the shape with a file, buff, clean and degrease.
- 8. Complete the planned design.\*\*\*

<sup>\*</sup> In case of a problematic nail plate, use acid PRIMER.

<sup>\*\*</sup> MASTER GEL Base can be replaced with MEGA BASE or BOOST BASE. Always apply a small amount of the base and rub it into the nail plat.


<sup>\*\*\*</sup> Apply any hybrid polish and top, cure each coat.

# SOFT GEL TIPS SYSTEM

# THE FASTEST AND MOST PROFESSIONAL NAIL EXTENSIONS

A quick, innovative method of salon nail extensions using pre-shaped, slightly satin acrylic tips. It is characterized by extremely easy application and a natural look of the extended nails.

Thanks to this, you will save time, and the manicure you create will be reliable: fast, resistant to cracking and with a beautiful final effect.



# **SOFT GEL TIPS**

Pre-shaped, slightly satin acrylic tips. They are characterized by extremely easy application and a natural look of the extended nails. The package contains sizes from 0 to 9.

#### **ADVANTAGES:**

- thinner and more flexible around the periungual shafts
- · perfectly shaped side edges
- · natural apex
- · harder and thicker on the free edge
- · thin nails
- · smooth surface

#### **PRODUCT FEATURES:**

Pre-shaped tips in various shapes and sizes
Full nail coverage
Flexible acrylic material
Easy and fast method
Durable and resistant to damage

#### PRO TIP

Before starting the application, select all 10 sizes of tips to shorten the working time as much as possible. If the client has a natural nail plate with a strong tunnel, you can "roll" the tips before its application. After 3 weeks, we recommend removing the manicure and refilling it with a builder product. If necessary, cut, refine the shape and do another manicure.







Catalogue no: 331642

Number of tips in the package: 500 pcs.



Catalogue no: 331643

Number of tips in the package: 500 pcs.



Catalogue no: 331644

Number of tips in the package: 500 pcs.



Catalogue no: 331646

Number of tips in the package: 500 pcs.



Catalogue no: 331645

Number of tips in the package: 500 pcs.





# SOFT GEL TIPS Prep Tips for degreasing

Catalogue no: 331724 - 15 ml

A preparation for degreasing the natural nail plate and the underside of the tips. Used in the first step when performing a SOFT GEL TIPS manicure.

#### **PRODUCT FEATURES:**

A strongly degreasing product
Removes moisture and dirt from the nail plate
Evens out the nail plate's pH level
Mats and degreases the tips
A clear liquid
Doesn't leave a sticky dispersion layer

#### PRO TIP

Apply the product on the natural nail plate and the inside of the tips, in the area where the tips touches the nail plate.

Wait approx 30 seconds for complete evaporation





# **SOFT GEL TIPS Primer Tips acid free**

Catalogue no: 331725 - 15 ml

Acid free primer, essential for ensuring adhesion of SOFT GEL TIPS designs. By applying a thin layer on a natural nail plate and to the underside of tips you are guaranteed a long-lasting design. It is safe for sensitive natural nail plates.

#### **PRODUCT FEATURES:**

Ensures adhesion Leaves optimal viscosity after 30 seconds Without curing in a lamp



# **SOFT GEL TIPS Gel Tips strong foundation**

Catalogue no: 331726 - 15 ml

Specially formulated, light-cured gel for attaching nail tips. Self-levelling and flexible formula perfectly spreads, creates a perfect bond between the natural nail plate and tips.

#### **PRODUCT FEATURES:**

Thick, self leveling formula

Clear, odorless

Acid-free

Perfectly bonds the nail plate with the tips

For all types of nail plates

Soluble in acetone

Has a dispersion layer

Compatible with hybrid systems

#### **CURING AFTER APPLICATION OF THE TIPS:**

Type of lamp:

3W LED, pre-curing of the tips for approx 10 seconds

to secure the stability of the manicure

48W UV/LED for complete curing - 60 seconds

#### **REMOVAL:**

nail drill, nail file, acetone

#### PRO TIP:





# SOFT GEL TIPS Top Tips no wipe

Catalogue no: 331727 - 15 ml

Hybrid top with a shine, without a dispersion layer.

A thin layer provides fixation and protection protection of the manicure.

#### **PRODUCT FEATURES:**

Medium thick formula
Clear formula with a high shine finish
Doesn't matt, crack, chip or yellow
Evens out the surface of the nail plate and and creates
the perfect line of light
Without a dispersion layer

#### **CURING:**

Type of lamp: 48W LED, curing time: 60 seconds

#### **REMOVAL:**

nail drill, nail file

#### PRO TIP:

After applying the top coat, but before curing, turn the client's hand for a moment to get the perfect line of light. Top Tips is compatible with all light-cured systems from Victoria Vynn



# **LED LAMP**

Catalogue no: 331641

Lamp with spot light for the initial polymerization of gel, connecting the tip to the natural plate. Designed for use on single nails extended by SOFT GEL TIPS.

#### PRODUCT PARAMATERS:

Lamp power: 3W

Battery capacity: 1000 mAh

Charging time: 1,5 h

Working time (when fully charged): 2h

Charging: by USB cable Timer: 60 seconds

#### PRO TIP:

To have full control over the attached tips, you can ask the client to turn on the lamp when placing the nail under it to pre-cure. Don't stare at the light when you turn it on

### **SOFT GEL TIPS**



# **Set with Long Coffin Tips**

Catalogue no: 331948

#### Set contains:

Long Coffin Tips Preparations: Prep Tips for degreasing, Primer Tips acid free. Gel Tips strong foundation. Top Tips no wipe 100/180 nail file 3W LED lamp

# **Set with Long Stiletto Tips**

Catalogue no: 331949

#### Set contains:

Long Stiletto Tips Preparations: Prep Tips for degreasing, Primer Tips acid free, Gel Tips strong foundation, Top Tips no wipe 100/180 nail file 3W LED lamp

# **Set with Medium Square Tips**

Catalogue no: 331950

#### Set contains:

Medium Square Tips Preparations: Prep Tips for degreasing, Primer Tips acid free, Gel Tips strong foundation, Top Tips no wipe 100/180 nail file 3W LED lamp

# **Set with Medium Almond Tips**

Catalogue no: 331951

#### Set contains:

Medium Almond Tips Preparations: Prep Tips for degreasing, Primer Tips acid free, Gel Tips strong foundation, Top Tips no wipe 100/180 nail file 3W LED lamp

# **Set with Short Round Tips**

Catalogue no: 331952

#### Set contains:

**Short Round Tips** Preparations: Prep Tips for degreasing, Primer Tips acid free, Gel Tips strong foundation, Top Tips no wipe 100/180 nail file 3W LED lamp





# **SOFT GEL TIPS Starter**

Catalogue no: 331728

#### Set contains:

Medium Almond Tips
Preparations: Prep Tips for degreasing, Primer Tips acid free,
Gel Tips strong foundation, Top Tips no wipe
100/180 nail file
3W LED lamp

# **SOFT GEL TIPS Preparations**

Catalogue no: 331640 Size: 4 x 15 ml

#### Set contains:

Prep Tips for degreasing Primer Tips acid free Gel Tips strong foundation Top Tips no wipe 100/180 nail file



### **SOFT GEL TIPS SYSTEM**

### **APPLICATION**

#### PREPARATION OF THE NATURAL NAIL PLATE

- 1. Prepare the nail plate: shape, lightly mat, clean.
- 2. With a drained brush, apply PREP TIPS for degreasing to the nails, making sure to avoid the cuticles. Leave for about 30 seconds until fully evaporated.
- 3. Cover the prepared and degreased nail plate with a thin layer of PRIMER TIPS acid free. Wait for about 30 seconds. \*

#### SELECTION AND PREPARATION OF THE TIPS

- 4. Choose the shape and adjust the appropriate size of the SOFT GEL TIPS to the natural nail plate so that it perfectly covers the entire surface, including the sides of the natural nail.
- 5. Using PREP TIPS for degreasing, degrease the underside of all the fitted tips as well. Let it evaporate completely, for about 30 seconds.
- 6. Apply PRIMER TIPS acid free to the underside of the degreased surface of each tip and wait for about 30 seconds.

#### APPLICATION

- 7. Apply a thin layer of GEL TIPS strong foundation on the natural plate and on the underside of the matching tip. \*\* Do not cure.
- 8. Apply the tip to the nail plate in the area of the periungual shaft and press down on it toward the free edge to remove any air pockets.
- 9. Pre-cure under a 3 W Led lamp for 10 seconds, pressing the tip against the nail plate at all times.
- 10. Cure all 5 nails under a 48W UV/LED lamp for 60 seconds.
- 11. Wipe any excess product off the top and bottom of the tips with alcohol-based liquid.
- 12. Correct the shape of the free edge of the tips.
- 13. File the tips with a file or nail drill at the nail shafts.
- 14. Buff the entire surface of the tips, clean off the dust.
- 15. Apply 2 thin coats of any hybrid polish, harden each coat. \*\*\*
- 16. Apply TOP TIPS no wipe, cure for 60 seconds.

#### **REMOVAL**

The styling can be removed with a nail drill, file or acetone.

- \* In the case of a problematic nail plate, apply Acid Primer.
- \*\* We recommend applying Gel Tips strong foundation to both surfaces, but you can apply only to the nail or the bottom of the tips.
- \*\*\* If you choose a long tip shape, reinforce it with a builder product: (any Victoria Vynn gel system).

# **NAIL ART**

You need "only" imagination, precision and well-chosen products to make great nail art.

A single-color hybrid manicure is a classic, but nail art is also trendy. Check out our offer and reach for products that will create art painted by you on your nails.

Manicures can be interesting and surprising.

Good luck!



# **BRILLANT GEL**

5 g

BRILLANT GEL's are decorative gels inspired by the sparkle and colours of the most beautiful gemstones, in 47 dazzling colours.

#### **ADVANTAGES:**

- · Perfect for a variety of decorations
- · Perfectly combined with other products: nail polishes and hybrid tops
- Easy to work with the product
- · Does not wrinkle during curing



Consistency: thick

Application: nail art decorations

Dispersion layer: yes

#### **CURING**:

Lamp Type:

LED 48 W, curing time: 60 s

UV 36 W, curing time: 120 s

#### RREMOVAL:

Nail file, milling machine

#### THE EXPERT ADVISES:

The thick consistency of the gel and the self-leveling formula are perfect for both application on the entire nail plate and for creating fancy decorations **such as princess nails**, French construction, **or even delicate**, **precise accents**.





# **ART GEL 3D**

Catalogue no: 330144 - 01 Creamy White 5 ml, 330145 - 02 Creamy Black 5 ml, 330251 - Smart White 5 ml

Strong pigmentation gels are recommended for decorations or as a uniform layer on the nails. Colors can be combined with each other, with hybrid polishes, as well as with a hybrid top. The thick, creamy consistency does not level and does not drip off. The snow-white, creamy Smart White is perfect for creating a precise smile line in a French manicure. Cured in UV and LED lamps.

#### **ADVANTAGES**:

- Strong pigmentation
- · The product is efficient in use
- · Perfect for various decorations

- · Perfectly combined with other products: polishes and hybrid tops
- · Easy work with the product
- · It does not wrinkle while curing



#### **PRODUCT FEATURES:**

Consistency: thick, creamy Use: nail art decorations Dispersion layer: yes

#### **CURING**:

Type of lamp: LED 48 W, curing time: 60 sec. UV 36 W, curing time: 120 sec.

#### REMOVAL:

nail drill, nail file





# ART GEL 3D no wipe

Catalogue no: 330407 - White 5 ml, 330408 - Black 5 ml

The highly pigmented gel is recommended for decorations or as a uniform layer on nails. Perfect for making 3D sugar effect decorations, sweaters, as a base coat for metallic dust. Thick, creamy consistency does not level and does not drip off. Without a dispersion layer, which significantly speeds up the work. Cured in UV and LED lamps.

#### **ADVANTAGES**:

- Strong pigmentation
- · The product is efficient in use
- · Perfect for 3D decorations

- · Easy work with the product
- · It does not wrinkle while curing



#### **PRODUCT FEATURES:**

Consistency: thick, creamy
Use: nail art decorations
Dispersion layer: no

#### **CURING**:

Type of lamp: LED 48 W, curing time: 60 sec. UV 36 W, curing time: 120 sec.

#### REMOVAL:

nail drill, nail file

#### PRO TIP:

You can cover your nail art with art dust, but after application, be sure to cover it with a top coat. Extend the curing time of the finished design.



## **PAINTER HIGH PIGMENT**

Pigments in a tube for nail art, cured in a UV / LED lamp. Very strong pigmentation and dense consistency ensure full coverage with just one coat. All colors can be freely mixed with each other, with hybrid polishes, as well as with a hybrid top. Designed for all kinds of decorations: ombre, babyboomer, one stroke, zhostovo, micropainting, ornaments, landscapes, geometries. Also perfect for thin and precise lines, contours, rubbing, shading.

#### **ADVANTAGES**:

- · Convenient form of application tube
- · Very strong pigmentation
- · The product is very efficient in use
- · Perfect for various decorations

- The formula of pigments combines perfectly with other products: polishes and hybrid tops
- · Easy work with the product
- · It does not wrinkle

#### **PRODUCT FEATURES:**

Consistency: thick

Use: art decorations

Dispersion layer: yes

#### PRO TIP:

By adding a little hybrid top coat to the selected Painter High Pigment color, you will change its consistency to a more fluid one.

#### CURING:

The time also depends on the color used and the thickness of the applied coat.

Type of lamp:

LED 48 W, curing time: 60 sec.

UV 36 W, curing time: 120 sec.

#### REMOVAL:

nail drill, nail file



PAINTER HIGH PIGMENT **001 Silver** 

Catalogue no: 330676 - 7 ml



PAINTER HIGH PIGMENT **002 Gold** 

Catalogue no: 330677 - 7 ml



PAINTER HIGH PIGMENT **003 Yellow** 

Catalogue no: 330678 - 7 ml



PAINTER HIGH PIGMENT **004 Green** 

Catalogue no: 330679 - 7 ml



PAINTER HIGH PIGMENT **006 Navy** 

Catalogue no: 330681 - 7 ml



PAINTER HIGH PIGMENT **007 Violet** 

Catalogue no: 330682 - 7 ml



PAINTER HIGH PIGMENT **008 Red** 

Catalogue no: 330683 - 7 ml



PAINTER HIGH PIGMENT **009 Fuchsia** 

Catalogue no: 330684 - 7 ml



PAINTER HIGH PIGMENT **011 White** 

Catalogue no: 330686 - 7 ml



PAINTER HIGH PIGMENT **012 Black** 

Catalogue no: 330687 - 7 ml

# LIQUIDS & PREP PRODUCTS

Do you want to enjoy a durable and perfect manicure? Do not forget to properly prepare the nail plate beforehand. Reach for liquids that are necessary to create a beautiful and long-lasting manicure and pedicure.





# **CUTICLE JELLY REMOVER**

Catalogue no: 331361 - 30 ml





#### APPLICATION:

- 1. Turn the Cuticle Jelly Remover upside down and bring the tip of the applicator closer to the cuticles.
- 2. Press the rubber bottom of the packaging and spread the product around the nail plate. Wait approx. 1 min.
- 3. Wipe off any excess product with a cotton swab.
- 4. Gently push back the cuticle with a cuticle pusher.
  Remove cuticles which require mechanical removal with cuticle nippers or a nail drill.

#### **PRODUCT FEATURES:**

- · Gel, odourless formula with a high pH level
- Contains sodium hydroxide, which softens and makes it easier to push back or remove cuticles
- The moisturizing glycerin thoroughly cares for the delicate cuticles and nail plate
- The thick consistency and convenient applicator facilitate precise application of the product
- · Vegan formula

#### PRO TIP:

Thick and hard cuticles can be removed when wet.

First apply the product, next use the nail drill.

For a perfect manicure, you should also scrape off the membranes growing on the nail plate.



# **CUTICLE AWAY**

Catalogue no: 330158 - 10 ml

Product for softening and removing cuticles.

#### APPLICATION:

- 1. Apply the product on the cuticles, leave for 1 minute.
- 2. Remove any excess product with a cotton swab.
- 3.Gently push the cuticles away with a cuticle pusher.
  Use nippers or a nail drill in case of cuticles that require mechanical removal.

#### **PRODUCT FEATURES**:

- · Gel-water formula in a milky color
- · Prevents the cuticles from drying out and cracking
- · Evens out the hydration balance
- · Contains glycerin and sweet almond oil
- · Gentle on the cuticles

#### PRO TIP:

Thick and hard cuticles can be removed when wet.

First apply the product, next use the nail drill.

For a perfect manicure, you should also scrape off
the membranes growing on the nail plate.



## **NAIL PREP**

Catalogue no: 330620 - 15 ml

A product for degreasing natural nails. Used as the first step in nail design: degreases and increases adhesion of any manicure.

#### APPLICATION:

Drain the brush and apply the Nail Prep with precision, avoiding the cuticles. Allow for approx. 30 sec. to evaporate (to dry).

#### **PRODUCT FEATURES:**

- · A highly degreasing product
- · Prepares natural nails for design: hybrid, gel or acrylic
- · Has antifungal and antiseptic properties
- · Evens the nail plate's pH level
- Removes moisture and dirt from the natural nail plate application on a natural nail plate only

#### PRO TIP:

Apply Nail Prep only on the natural nail plate, the product should not come into contact with the skin.



## **GEL POLISH TAPE BOND SOAK OFF**

Catalogue no: 330110 - 8 ml, 332008- 15 ml

An acid-free product that increases the adhesion of products to the natural nail plate. It's the foundation for the entire design, perfectly fuses natural nails with a hybrid, gel or acrylic-gel base.

#### APPLICATION:

Prepare the nail plate and degrease using Nail Prep.

Drain the brush and apply a thin coat of Tape Bond to the natural nail plate. Wait approx. 30 sec. and continue the planned design.

#### **PRODUCT FEATURES:**

- Increases the adhesion of the base to the natural nail plate
- · Gentle and safe for nails
- · Does not contain MAA (Methacrylic Acid)
- Leaves a sticky layer after drying no need to cure in a lamp

#### PRO TIP:

Apply a thin coat of Tape Bond, do not flood the cuticles. When refilling your design, apply Tape Bond only on the natural nail plate. Before applying the base, wait approx. 30 sec.



# **PRIMER ACID**

Catalogue no: 330143 - 15 ml

Acid product with an etching effect. Dedicated for a demanding nail plate. It strongly binds the nail plate with a hybrid, gel or acrylic-gel base.

#### APPLICATION:

Drain the brush slightly and apply pointwise to the natural nail plate only.

#### **PRODUCT FEATURES**:

- · Prevents air entering the design
- · Etches and drains the nail plate
- · Removes moisture and a high degree of grease
- $\cdot$  Evaporates quickly and leaves the nail dry

#### PRO TIP:

Due to the acid content, the product should not come into contact with the skin and should not be used too often. After applying the product, wipe the brush so as not to contaminate the product in the bottle.



# **PURE DUO PREP DEHYDRATOR & CLEANSER**

Catalogue no: 330317 - 60 ml, 330229 - 1000 ml

Liquid for degreasing the nail plate and removing the dispersion layer from a ready manicure.

#### APPLICATION:

Wipe the natural nail plate or dispersion layer thoroughly with a soaked, dust-free cotton swab.

#### **PRODUCT FEATURES:**

- · Fluid for various applications
- $\boldsymbol{\cdot}$  Cleans and degreases the nail plate
- · Removes the dispersion layer
- · The liquid does not contain acetone, it's a mixture of alcohols

#### PRO TIP:

Duo Prep is the perfect solution for cleaning brushes.



# **PURE ALCO REMOVER RUBBING ALCOHOL**

Catalogue no: 330230 - 1000 ml

Liquid for removing Pure designs.

#### APPLICATION:

After the Pure top is matted, apply a compress for approx. 15 minutes. Remove the residue gently with a stick.

#### **PRODUCT FEATURES:**

- · Alcohol-based formula
- · Safe for the nail plate

#### PRO TIP:

Do not leave Pure Alco Remover open too long – alcohol evaporates quickly.



# **CLEANER FINISH MANICURE**

Catalogue no: 330713 - 60 ml, 330710 - 150 ml; 330670 - 1000 ml

Liquid for wiping the dispersion layer.

#### APPLICATION:

With a soaked dust-free cotton swab, thoroughly wipe the dispersion layer.

#### **PRODUCT FEATURES:**

- · Effectively removes the sticky layer from tops
- · Gives a glossy effect
- · Does not dry the cuticles around the nails
- · Leaves a very pleasant perfume scent

#### PRO TIP:

Do not use Cleaner Finish Manicure to degrease the natural nail plate, it contains moisturizing ingredients and oils.



# **DEHYDRATOR EXTRA ADHESION**

Catalogue no: 330712 - 60 ml, 330709 - 150 ml, 330669 - 1000 ml

Liquid for degreasing and cleaning of the natural nail plate.

#### APPLICATION:

With a soaked dust-free cotton swab, thoroughly wipe the natural nail plate.

#### **PRODUCT FEATURES:**

- · Degreases and cleans the natural nail
- · Eliminates excess bacteria
- · Increases the adhesion of bases to the natural nail plate
- · Leaves a very pleasant perfume scent

#### PRO TIP:

The dehydrator is perfect for wiping the nail walls of clients with a tendency to hyperhidrosis.

Not recommended for wiping the dispersion layer.



# **REMOVER SOAK OFF MANICURE**

Catalogue no: 330714 - 60 ml, 330711 - 150 ml, 330671 - 1000 ml

Liquid for removing hybrid polishes.

#### APPLICATION:

- 1. Buff the top coat with a file.
- 2. Dip a dust-free swab in liquid, wrap it with aluminum foil and apply a compress for 15 minutes.
- 3. Gently remove the residue with a stick.

#### **PRODUCT FEATURES:**

- Effectively removes hybrid polishes in as little as 10 minutes after buffing the top coat
- · Contains macadamia oil and vitamin E.
- · Does not dry nails or the skin
- · For softening of acrylic nails
- · Leaves a very pleasant perfume scent

#### PRO TIP:

If, when removing the manicure with a nail drill, there is a risk of damaging the nail plate, the removal process can be divided into 2 stages:

- mechanically remove the color and part of the base
- dissolve the rest of the base using a compress with Remover Soak Off Manicure.



## **ACETONE EASY REMOVE**

Catalogue no: 330484 - 1000 ml

Cosmetic acetone for removing designs.

#### APPLICATION:

- 1. Buff the top coat with a file.
- 2.Dip a dust-free swab in liquid, wrap it with aluminum foil and apply a compress for a few minutes.
- 3. Gently remove the residue with a stick.

#### **PRODUCT FEATURES:**

• Effectively removes hybrid polishes in just a few minutes, after buffing the top coat

#### PRO TIP:


Do not use ACETONE to clean brushes.


It can be used for softening acrylic nails.

## **CARE PRODUCTS**

A successful manicure should end with a care ritual!

Reach for our reliable care products and move your client to the land of pure pleasure.





## **SENSO**

Catalogue no: 330940 - Follow Me 250 ml, 330939 - Kiss Me 250 ml, 330938 - Touch Me 250ml, 330937 - Love Me 250 ml

Moisturizing and conditioning creams for hand and body care with perfumed fragrance notes. SENSO creams are recommended at the end of a manicure and for the daily care of hands and body.

#### ADVANTAGES:

- · Intensively moisturizes, regenerates and strengthens the natural protective barrier of the skin
- · Is perfectly absorbed and leaves a velvet film on the skin
- · Active ingredients contained in the cream: shea butter, aloe vera juice, soyabean oil, allantoin
- · Vegan formula

#### APPLICATION:

Apply the cream on your hands or body, massage gently. Leave to be absorbed completely.



**SENSO** Follow Me

Catalogue no: 330940 - 250 ml



**SENSO** Kiss Me

Catalogue no: 330939 - 250 ml

#### PRO TIP:

Senso creams are perfect for the complete body care and act as delicate perfumes. They immediately restore comfort to the skin.



**SENSO Touch Me** 

Catalogue no: 330938 - 250 ml



**SENSO** Love Me

Catalogue no: 330937 - 250 ml



### **BOOST BASE NAIL REPAIR**

Catalogue no: 330672 - 8 ml, 331001 - 15 ml

2 in 1 hybrid base and conditioner for natural nails. The formula contains a highly resistant polyamide Fiber Glass which strengthens, seals and evens out the natural nail plate. The ingredients also include calcium, vitamin E and B5 which regenerate the deep stratum corneum of nails during application. Glass fiber microparticles influence the special properties of the base; nails are flexible, strengthened and resistant to breaking and cracking.

#### ADVANTAGES:

- · Acid free conditioner and hybrid base in 1 product
- · Rebuilds and seals the structure of nails
- · Strengthens the natural nail plate
- · Supports the growth of weak nails
- · Intensely strengthens thin and splitting nails

- · Fills up unevenness, micro cracks and imperfections of nails
- · Improves adhesion of any design
- · Short brush
- · The effect is healthy, strong and well-groomed nails

#### **PRODUCT FEATURES:**

- · Consistency: thick
- · Color: transparent pink, visible Fiber Glass
- · Type of the plate: NATURAL ONLY, soft, thin, splitting with grooves and discoloring
- · Extension: no
- · Overlay: yes
- · Dispersion layer: yes
- · Dissolves in acetone: yes

#### **CURING:**

Type of lamp:

LED 48 W, curing time: 60 sec.

UV 36 W, curing time: 120-180 sec.

#### **REMOVAL**:

acetone, nail file, nail drill

#### PRO TIP:

Boost Base does not require a top coat, it shines beautifully after removing the dispersion layer. Recommended for persons with a weakened nail plate and who do not want to give up the durable, light cured manicure. The Boost Base applied in a men's manicure may be finished off with a matt top.

### **BOOST BASE NAIL REPAIR**

### APPLICATION







#### **NATURAL MANICURE:**

- 1. Prepare the natural nail plate: shape, gently buff, clean and degrease.
- 2. Apply a super thin first layer of Boost Base, rub it into the nail plate and cure in a lamp for 30 sec.
- 3. Apply the second layer of Boost Base with precision, cure for 60 sec.
- 4. Wipe with an alcohol based liquid.

#### **CLASSIC MANICURE:**

- 1. Prepare the natural nail plate: shape, gently buff, clean and degrease.
- 2. Apply a super thin first layer of Boost Base, rub it into the nail plate and cure in a lamp for 30 sec.
- 3. Apply the second layer of Boost Base with precision, cure for 60 sec.
- 4. Wipe with an alcohol based liquid.
- 5. Apply classic polish IQ Nail Polish in any color.
- 6. Secure the design with an IQ Nail Polish top.

#### MANICURE LED/UV:

- 1. Prepare the natural nail plate: shape, gently buff, clean and degrease.
- 2. Apply Tape Bond and wait approx. 30 sec.
- 3. Apply a super thin first layer of Boost Base, rub it into the nail plate and cure in a lamp for 30 sec.
- 4. Apply any light-cured base in accordance with the planned design and cure.
- 5. Finish the planned design: hybrid, gel or acrylic gel.
- 6. Apply any light-cured top and cure in a lamp.



## **5 OILS COMPLEX**

Catalogue no: 330361 - 9 ml, 330157 - 30 ml

Oil for cuticles and nail care. Highly concentrated composition of 5 natural oils, rich in vitamins, antioxidants and fatty acids. The intensive treatment nourishes, moisturizes and regenerates the cuticles. The nail plate is hardened, smooth and shiny.

#### APPLICATION:

Apply a small amount of the oil at the base of the nail and massage it into the nail plate and cuticles. To be used both on the natural nail plate as well as after finishing a manicure. Apply any excess oil to the skin of the hand.

#### **PRODUCT FEATURES:**

- · 96 % NATURAL OILS: sweet almond, avocado, nut, macadamia, jojoba, argan oil
- · Rich in vitamins, antioxidants and fatty acids
- · Softens, nourishes and regenerates cuticles
- · Absorbs into the skin very well, leaves no greasy film

#### PRO TIP:

The 5 Oils Complex is an ideal serum recommended for paraffin treatments. A drop of 5 Oils Complex added to a cream makes gliding easier during skin, hand and foot massages



## X-TREME HARDENER

Catalogue no: 330362 - 9 ml

Ultra-strong conditioner for the natural nails. Everyday use restores proper moisturizing, strengthening and natural flexibility of nails. The effects of the treatment are visible after 3 weeks of use.

#### APPLICATION:

The conditioner is to be applied only on the natural nail plate. To speed up the effect it may be applied on a daily basis. Apply on a clean nail after removing the previous coat.

#### **PRODUCT FEATURES:**

- · Strengthens and hardens weak, brittle and splitting nails
- · Contains a blend of polymers that repeatedly bind with keratin (the building block of the nail plate) and are responsible for its hardening
- · Conditioner formula rich in hardening ingredients: silicon compounds and silk proteins
- · Restores the balance in the hydration of the nail plate
- · Increases the resistance of the nail plate to mechanical damage

#### PRO TIP:

X-TREME HARDENER may be used as a base under classic nail polish.

#### REMOVAL:


nail polish remover

# TOOLS AND DEVICES

Preparation of the nail plate is a key step that should not be skipped! If you want to get a beautiful and durable manicure, you should carefully prepare the nail plate and the cuticles around it.

The high-quality, well-suited manicure and pedicure tools will allow you to quickly achieve the desired effect.

Be sure to familiarize yourself with our offer and focus on the comfort of work!





Catalogue no: 332012 – 3 mm

Catalogue no: 332013 – 5 mm

Catalogue no: C 332014 – 7 mm 33

The cuticle nippers are perfectly balanced and handy. They fit comfortably in your hand, so working with them is very smooth and comfortable. The handles working on a double spring and durable blades guarantee high cutting precision.

Catalogue no: Catalogue no: 332010 – 19 mm 332011 – 22 mm

Scissors designed for cutting cuticles. Thin, conical blades with a curved profile stayed designed to ensure gentle cuticle cutting and minimize the risk of injury during mani and pedicure. Ergonomic shape facilitates use.



The cuticle pusher will safely and non-invasively remove epithelial remnants from the nail plate. Multi-tasking tips will thoroughly prepare the nail plate for further treatments, speed up the hybrid removal process and will be helpful in some decorating techniques.

#### **PRODUCT DIMENSIONS:**

Total length: 133 mm



Catalogue no: 332009 Scissors for cutting stickers and forms.

PRODUCT DIMENSION:

Blade length: 20 mm



## **BASIC LINE**Nail Cross Tweezers VV/B17


Catalogue no: 331133

The nail crimper improves the process of creating a tunnel using the gel, acrylic-gel and acrylic methods using nail forms. The adjustable clamping system allows you to apply decorations and use a sponge to create ombre. Made of high-quality surgical steel. Designed for sterilization in an autoclave.

#### PRODUCT PROPERTIES:

Length: 170 mm

## NAIL FILES FOR NATURAL, GEL, ACRYLIC-GEL AND HYBRID NAILS:



Unit package contains 10 pcs.

Catalogue no: 331425

Catalogue no: 330160

180/240 crescent file, white, 10 pcs.




V VICTORIA VYNN



180/240 straight file, white, 10 pcs.

Catalogue no: 331427 Perfect for a pedicure. Unit package contains 10 pcs.



NAIL FILE 180/240 straight, white

Catalogue no: 330164



NAIL FILE 180/240 straight, black

Catalogue no: 330623



Catalogue no: 330165

For evening the nails. Recommended for shortening the free edge of toe nails.

## **NAIL FILES**

Choose a file that suits your needs. What's the most important thing to consider when chosing a nail file? Shape, color, grit? Or maybe the type of nails: natural, gel, acrylic-gel?

Find out about the types and benefits of Victoria Vynn nail files. Depending on the grit, they can be used both for the care of the natural nail plate, as well as for hybrid manicures and nails extended using various techniques.

## VICTORIA VYNN 180/240

VICTORIA VYNN 180/240

NAIL FILE 180/240 crescent, black Catalogue no: 330626

NAIL FILE 180/240 crescent, white



NAIL FILE 180/240 banana shaped, white Catalogue no: 330163

#### NAIL FILE FOR GEL AND ACRYLIC NAILS:



100/180 crescent file, white, 10 pcs.

Catalogue no: 331424 Unit package contains 10 pcs.



NAIL FILE 100/180 black, crescent

Catalogue no: 330667



NAIL FILE 100/180 white, crescent

Catalogue no: 330159



100/180 straight file, white, 10 pcs.

Catalogue no: 331426 Unit package contains 10 pcs.



NAIL FILE 100/180 black, straight

Catalogue no: 330666

## NAIL FILE FOR HARD GEL AND ACRYLIC NAILS:



NAIL FILE 80/100 white, crescent

Catalogue no: 330315



NAIL FILE 80/100 black, crescent

Catalogue no: 330624



NAIL FILE 80/100 black, straight

Catalogue no: 330621

## BUFFER FOR THE FINAL EVENING OF THE NAIL SURFACE:



180/240 rectangular buffer, white

Catalogue no: 331432



240/300 crescent buffer, white

Catalogue no: 331433



BUFFER 320/500 crescent

Catalogue no: 330627

## FOR SHAPING, SHORTENING AND FILING NAILS:



NAIL FILE 150/150 white, crescent

Catalogue no: 330316



NAIL FILE 150/150 black, crescent

Catalogue no: 330625



NAIL FILE 150/150 black, straight

Catalogue no: 330622

## BUFFER BLOCKS FOR SMOOTHING THE SURFACE OF THE NAILS:



120 buffer block, white


Catalogue no: 330172



240 buffer block, white


Catalogue no: 331434

## NAIL FILE FOR NATURAL, DELICATE AND SPLIT NAILS:



NAIL FILE 320/600 banana shaped, white

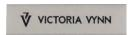
Catalogue no: 330161



#### NAIL FILE 320/600 straight, white

Catalogue no: 330162

## BUFFER BLOCK FOR MANICURE AND PEDICURE



#### MINI NAIL BUFFER 100/180, 50 pcs.

Catalogue no: 331629

Unit package contains 50 pcs.

### **GEL BRUSHES**



## 4 FLAT/ GEL Flat gel brush 4

Catalogue no: 330692

Bristle length: 9 mm

Flat brush for gel application with dense, evenly cut bristles. The width and shape of the FLAT type perfectly fits the nail plate.



#### **GEL BRUSH 0861**

Catalogue no: 330308

Bristle length: 7 mm

A flat brush with elastic bristles shaped in the shape of a small cat's tongue. Perfectly applies hybrid and gel bases as well as builder gels.



#### **GEL BRUSH 090 1**

Catalogue no: 330309

Bristle length: 6 mm

Brush with flat, evenly trimmed and elastic bristles. Recommended for ONE STROKE.



#### 8 OVAL/GEL Oval gel brush 8

Catalogue no: 330693

Bristle length: 13,5 mm

A flat brush with slightly rounded bristles in the shape of

a cat's tongue.



#### **GEL BRUSH 090 4**

Catalogue no: 330307

Bristle length: 10 mm

Brush for gel application. Elastic bristles arranged in a flat stack

and trimmed straight.



#### **GEL BRUSH 092 4**

Catalogue no: 330310

Bristle length: 14 mm

A flat brush for applying gel with elastic bristles shaped like

a cat's tongue.

#### PRO TIP:

After finishing work, clean the bristles of the brush with PURE DUO PREP DEHYDRATOR & CLEANER liquid, and then secure with a hybrid base.

## **BRUSHES**

Choose a perfect manicure made using any method, but with Victoria Vynn brushes.

We have perfected the sizes, shapes and type of bristles, thanks to which work will be a pleasure and its effects will become the object of admiration.

With Victoria Vynn brushes you can build and extend nails with gel or acrylic gel, apply a hybrid base and any type of nail art.

### **NAIL ART BRUSHES**



#### 001 ONE STROKE NAIL ART Brush

Catalogue no: 331039

Bristle length: 6 mm

Brush for decorations using the ONE STROKE technique. It allows you to combine colors perfectly and create perfectly shaded elements of floral decorations.



#### 001 ZHOSTOVO NAIL ART Brush

Catalogue no: 331037

Bristle length: 5 mm

Brush for decorations using the ZHOSTOVO and BOHEME techniques. It helps in creating chiaroscuro, exposing details and fillings in micropainting.



#### 002 ZHOSTOVO NAIL ART Brush

Catalogue no: 331038

Bristle length: 5 mm

Brush for decorations using the ZHOSTOVO and HYPNO FLOWER techniques. The bristle shape is perfect for creating petals and leaves. It helps in obtaining depth of design, micropainting fillings and all kinds of shading.



#### OMBRE Brush NAIL ART

Catalogue no: 330694

Bristle lengths: 5 and 10 mm

Brush for making OMBRE designs and shading. Its two different bristle lengths which perfectly mix the colors.



#### **Decoration Brush 001 NAIL ART**

Catalogue no: 330688

Bristle length: 3 mm.

Precision brush for micropainting. It is irreplaceable when

making detail designs.



#### **Decoration Brush NAIL ART 002**

Catalogue no: 330689

Bristle length: 3 mm.

Brush for very precise designs, sketches, contouring,

micropainting.



#### **Decoration Brush NAIL ART 003**

Catalogue no: 330690

Bristle length: 7 mm

Brush for complicated ornaments, laces and curved lines.



#### **Decoration Brush NAIL ART 005**

Catalogue no: 330691

Bristle length: 12 mm

Brush for painting thin, long, precise lines, illusions,

ornaments and geometric designs.



#### **NAIL ART BRUSH 049 2**

Catalogue no: 330311

Bristle length: 11 mm

Precision brush for nail art and combined manicure. Perfect for extremely thin lines, small patterns

and geometric designs.



#### **Ombre DESIGN BRUSH 836 4**

Catalogue no: 330312

Two bristle lengths: 6 and 12 mm OMBRE and shading brush. Two lengths of bristles, arranged in a flat stack, evenly distribute the product on the nail plate.



## **Double Sided NAIL ART Applicator for Decorations**

Catalogue no: 330695

The wax, cone designed tip makes it easy to apply small, convex decorations on the nails. A probe with a 1 mm diameter tip will make precise dots and place very small decorative elements



#### **MAGNET**

Catalogue no: 330837 - 2-sided, 330838 - 4-sided

Double sided and four sided precision magnets that make designs with the use of CAT EYE polishes.

## **DRILL BITS FOR CUTICLES**

## **DRILL BITS**





Victoria Vynn brand drill bits designed for use on cuticles and for working on and removal of mass have a universal shank diameter of 2,35 mm. They are suitable for "twist and lock", and podiatry nail drill machines.

They can be disinfected in aquaeous solutions and sterilised in the autoclave.

The color or the stripe(s) on the shank indicates the grit or sharpness of the drill bit.

coarse

– medium

- fine

### **DRILL BIT Diamond Flame / 1,8 mm**

Catalogue no: 331781

This drill bit is perfect for combination manicure. Precisely removes cuticles and cleans the periungual folds. The shape of the flame allows the cuticles to be carefully and gently lifted.

#### PRODUCT PROPERTIES:

Shape: flame Use: for cuticles and nail sidewalls Head diameter: 1.8 mm Head length: 5 mm Grit: medium

Recommended speed: 10 000 - 15 000 RPM\* For whom? Right- and left-handed users

#### DRILL BIT Diamond Groove Flame / 2.1 mm

Catalogue no: 331782

It is perfect for combination manicures. Precisely removes cuticles and cleanses the periungual folds. The shape of the elongated flame allows you to carefully push back and gently lift the cuticles. The fluted surface of the drill does not heat up and dissipates heat perfectly.

#### **PRODUCT PROPERTIES:**

Shape: fluted flame Use: for cuticles and nail sidewalls Head diameter: 2.1 mm Head length: 8 mm Grit: medium

Recommended speed: 20 000 - 30 000 RPM\* For whom? Right- and left-handed users



#### DRILL BIT Diamond Small Flame / 1,6 mm

Catalogue no: 331785

It is perfect for combination manicures. Precisely removes cuticles and cleanses the periungual folds of the hands and feet. The flame shape allows you to carefully push back and gently lift cuticles. It allows you to remove cuticles in hard-to-reach areas.

#### **PRODUCT PROPERTIES:**

Shape: small flame Use: for cuticles and nail shafts Head diameter: 1.6 mm Head length: 3.5 mm Grit: medium

Recommended speed: 20 000 - 30 000 RPM\* For whom? Right- and left-handed users



## DRILL BIT Diamond Small Ball / 3,3 mm

Catalogue no: 331786

The small ball-shaped diamond drill bit is used to remove, clean and smooth periungual folds.

#### **PRODUCT PROPERTIES:**

Shape: small ball Use: for cuticles and nail sidewalls Head diameter: 3.3 mm Grit: medium

Recommended speed: 20 000 - 30 000 RPM\* For whom? Right- and left-handed users



#### DRILL BIT Diamond Groove Ball / 5 mm

Catalogue no: 331783

The ball-shaped diamond drill bit is used for smoothing periungual folds. The fluted surface does not heat up and dissipates heat perfectly.

#### **PRODUCT PROPERTIES:**

Shape: flooted ball Use: for cuticles and nail shafts Head diameter: 5 mm

Grit: fine

Recommended speed: 20 000 - 30 000 RPM\* For whom? Right- and left-handed users

### DRILL BITS FOR WORKING ON AND REMOVAL OF MASS



#### DRILL BIT Ceramic Cone / 4 mm

Catalogue no: 331780

The ceramic drill bit in the shape of a rounded, narrow cone is designed for working on nail tips, hybrid, gel and acrylic-gel masses. It is recommended for cleaning and precise correction of the underside of the free edge.

#### PRODUCT PROPERTIES:

Shape: rounded cone
Use: for hybrid, gel and acrylic-gel masses
Head diameter: 4 mm
Head length: 14 mm
Level of sharpness: medium
Recommended speed: 15 000 - 20 000 RPM\*
For whom? Right- and left-handed users



#### **DRILL BIT Ceramic Typhoon / 6 mm**

Catalogue no: 331777

The cone-shaped ceramic drill bit accurately and quickly removes hybrid varnish, gel and acrylic-gel mass. When working, the ceramic drill bit does not transfer heat to the nail plate.

#### **PRODUCT PROPERTIES:**

Shape: cone

Use: for hybrid, gel and acrylic-gel masses

Head diameter: 6 mm Head length: 15 mm

Level of sharpness: medium Recommended speed: 15 000 - 20 000 RPM\*

For whom? Right- and left-handed users



#### DRILL BIT Carbide Tornado / 7 mm

Catalogue no: 331778

The rounded cone-shaped carbide drill bit is made of sintered carbide, an extremely durable raw material. This sharp drill bit is used when removing any type of compound and trimming nails.

#### **PRODUCT PROPERTIES:**

Shape: rounded cone

Use: for gel, acrylic-gel and acrylic masses

Head diameter: 7 mm Head length: 14 mm

Level of sharpness: medium-coarse

Recommended speed: 15 000 - 20 000 RPM\* For whom? Right- and left-handed users



#### **DRILL BIT Carbide Volcano / 7 mm**

Catalogue no: 331779

The carbide drill bit in the shape of a rounded cone made of sintered carbide, an extremely durable raw material. Intended for removing hybrid, gel and acrylic-gel masses. Perfect for beginners and experienced stylists.

#### PRODUCT PROPERTIES:

Shape: rounded cone

Use: for hybrid, gel and acrylic-gel masses

Head diameter: 7 mm Head Length: 12 mm Level of sharpness: medium

Recommended speed: 15 000 - 20 000 RPM\*

For whom? For right-handed users



### **DRILL BIT Carbide Cyclone / 6 mm**

Catalogue no: 331784

The cone-shaped carbide drill bit is made of sintered carbide, an extremely durable raw material. One of the strongest drill bits, it will easily and quickly remove hard gel, acrylic-gel and acrylic masses. The surface of the drill bit has been made using the technique of spiral arrangement of the cutter teeth, so that neither the drill nor the nail plate heats up and the heat generated during work is quickly dissipated.

#### PRODUCT PROPERTIES:

Shape: cone

Use: for gel, acrylic-gel and acrylic masses

Head diameter: 6 mm Head length: 14mm

Level of sharpness: medium-coarse / coarse Recommended speed: 15 000 - 20 000 RPM\*

For whom? For right-handed users

#### PRO TIP:

\* recommended RPM to ensure proper operation of the drill bit and the safety of the customer and the nail technician.

## **LAMPS**

Lamps for curing light-cured products. For professional use. It has 4 variants of curing time: 10, 30, 60 seconds and progressive heating - 99 seconds.



## CORDLESS MULTILED LAMP 36 W Catalogue no: 331801

A professional, wireless lamp with MULTILED technology is equipped with a motion sensor activated after inserting the hand into the lamp, a removable pad and 4 adjustable legs. Its additional advantage is 2 built-in batteries.

When fully charged, it works for up to 3 hours. The MULTILED lamp is the perfect tool for professional manicure and pedicure services in the salon and mobile services.

#### **PRODUCT PROPERTIES:**

Device power: 36 W

Curing time: 10 s, 30 s, 60 s, 9 9s "low heat"

progressive exposure
Number of LEDs: 81 pcs.
It emits two wavelengths
Battery: 11.1 V - 4400 mAh (48.84 Wh)





## WOODEN STICKS 11,4 cm

Catalogue no: 330363

Wooden sticks are a universal tool and come in handy when performing manicures and pedicures. Perfec to move the cuticles as well as to correct imperfections during polish or gel application.

#### **PRODUCT PROPERTIES:**

Length: 11,4 cm

The package contains 100 pcs.



## **UV/LED 54W /OPPRA LAMP**

Catalogue no 331114

#### **PRODUCT PROPERTIES:**

Power: 54 W

Curing time: 10 sec., 30 sec., 60 sec., 99 sec.

Number of Dual LED bulb: 36 pcs.

#### **NAIL FORMS**

Perfect for salon extensions. Marked lines make it easier to precisely extend: symmetry, side edge and square, almond, auxiliary. Internal cuts help to perfectly arrange the form and shape the perfect tunnel. The short wings facilitate curing in the lamp. The forms are packed in a box with a cut-out for easy removal.



## **NAIL FORMS BASIC**

Catalogue no: 330346 - 100 pcs., 330350 - 400 pcs.

Paper forms for extending nails at the salon, with glue of optimal strength. The perfect shape of the form and the marked lines will make it much easier to adjust them to each nail plate. Perfect for working with the Mega Base hybrid base, gel and acrylic-gel.



## **SALON NAIL FORMS BLACK**

Catalogue no: 330785 - 100 pcs., 330786 - 400 pcs.

Forms for extending nails with a perfect salon shape, made of metallized, laminated paper. Very durable and optimally resilient. Very strong glue guarantees the stability of the form during nail modeling. Perfect for working with the Mega Base hybrid base, gel and acrylic-gel.



## **MANICURE BRUSH**

Catalogue no: 330424 - transparent, 330563 - pink, 330564 - violet, 331084 - blue

The brushes quickly and effectively remove dust and debris created during manicure and pedicure treatments. They have soft bristles, which are protected during transport and storage with a plastic cover.







## **MANICURE HAND REST**

Catalogue no: 330180 - white, 330181 - black

Palm rest with removable silicone overlay. Easy to clean.

Dimensions: 220x80x45 mm.

## **SILICONE PAD**

Catalogue no: 330184

Aesthetic silicone pad with the Victoria Vynn logo. Non-slip table protection, adheres well to the surface. Convenient for people who provide mobile services. Resistant to acetone. Perfect, matte background for taking photos, does not reflect light.

Dimensions: 400x300 mm.

## WHITE TOWEL

Catalogue no: 331689

A soft terry towel with an embroidered Victoria Vynn logo. A must-have gadget in the beauty salon. It protects the hand rest and increases the client's comfort during the manicure and pedicure treatment. Composition: 100% cotton; Weight: 450 g/m²;

Washable: up to 90 °C; Dimensions: 30x50 cm



## DUST-FREE COSMETIC COTTON SWABS

Catalogue no: 330365

12-layer cotton swabs, made of cellulose, they leave the wiped surface dust and fiber-free.

The package contains 2 rolls of 500 pcs.



### **NAIL WIPES**

Catalogue no: 331066

Dust-free cotton swabs for cleaning the surface of the nails, in a convenient, pull-out box.

They perfectly remove dust from the nail plate, are very absorbent and durable, and do not tear.

They have a smooth, soft and even structure.

The package contains 500 pcs.



## **COSMETIC APRON**

Catalogue no: 330244 - grey, 330247 - fuchsia, 330422 - violet. 330423 - black

A practical apron with the Victoria Vynn logo will complete the image of a professional nail tech. It has a length adjustment on the neck and two handy pockets.

Composition: 65 % poliester, 35 % cotton;

Washable: up to 30 °C Dimensions: 78x66 cm



## **EMPTY 150 ml BOTTLE**

Catalogue no: 330483 - Pure Duo Prep 150 ml; 330488 - Acetone 150 ml, 330810 - Dehydrator 150 ml, 330811 - Cleaner 150 ml, 330812 - Remover 150 ml

Empty bottles with a pump and hygienic disc dispenser.

## **GADGETS**

#### **USEFUL GADGETS**

If you are on this page, you are surely a fan of our brand, and if not ... you will soon become one;)

High quality of services is the basis. Do you already have professional staff, your favorite hybrids, gels, tools...?

Now is the time to reach for the practical Victoria Vynn gadgets!

Make your day more pleasant with gadgets that will put a smile on your face while you work! Bet on beautiful accessories for your salon!





## **NOTEBOOK Discover**

Catalogue no: 331845 - 20 sheets, 331846 - 50 sheets

A practical A5 format notebook with the possibility of tearing out pages: 148x210 mm.



## **BACKPACK-BAG, black**

Catalogue no: 331627

A practical gadget for storing and carrying useful little things.



## NOTEBOOK Discover NEXT VISIT

Catalogue no: 331847 - 50 sheets

Indispensable when planning and recording subsequent visits to the salon, with dimensions of 74x105 mm.



### **TOUCH PEN**

Catalogue no: 330787 - white, 331773 - black

A ballpoint pen in a metal frame, with a special tip for touch screens.



### **MUG WHITE**

Catalogue no: 331878 - A, 331879 - B, 331880 - C, 331881 - D

Ceramic mug with the Victoria Vynn logo, with a capacity of 250 ml.







## Discover denim shirt - women`s

Catalogue no: 331507 - M, 331508 - L, 331509 - XL

Fitted shirt, made of 100%, 160 g/m $^2$  Chambray cotton.

## **LADIES VICTORIA VYNN T-SHIRT**

Catalogue no: 331517 - S, 331518 - M, 331519 - L, 331520 - XL

Fitted t-shirt with round neck, made of 100%, 180g/m² combed cotton.

## **MAGNETIC STICKER, Pure**

Catalogue no: 331865

Mobile advertising medium. Easy to put on (just apply, e.g. to the car body) and remove.

Made of flexible material - adapts to the shape of the car.

Dimensions: 400x385 mm.





## **UMBRELLA**

Catalogue no: 331891

Automatic umbrella; 16 panels; silver lining; with a color matched cover; material: 190T polyester Dimensions: Ø 100 x 84 cm

## **WOBBLER**

Catalogue no: 331803 - Gel Polish, 331802 - Pure

Advertising wobbler - coherent visual communication attached to furniture will sway and attract attention with every movement of air. Made of flexible material, refined with elegant graphics.

Dimensions: 190x184 mm



## SHOPPING CART TOKEN KEYCHAIN

Catalogue no: 332192 - black, 332191 - silver

Keychain with a universal, removable token for shopping carts in 1 EUR size.



### **NAIL ART BOX**

Catalogue no: 331939 - black, 331940 - silver

Metal case designated for mixing hybird colours, gels, pigments, or storing your nail art accessories.

Dimensions: 180x110x15 mm



### **KEYCHAIN**

Catalogue no: 332242 - black, 332241 - silver, 332240- gold

Metal keychain with the Victoria Vynn logo. A universal and practical advertising gadget.


#### PRODUCT FEATURES:

Material: metal

Color: silver

Dimensions: 105 x 40 mm

# ADVERTISING MATERIALS





## **COLOR CHART**

Catalogue no: 331089 Color chart format - A4



## **ROLL - UP GEL POLISH, PURE**

Catalogue no: 331549, 331550, 331551, 331552, 331553. Dimensions: 100x200 cm



## **POSTER BUILD GEL, MEGA BASE**

Catalogue no: 331694; Dimensions: 42,5x60 cm Catalogue no: 331571, 331572; Dimensions: 48x68 cm



## POSTER GEL POLISH, PURE

Catalogue no: 331568, 331569, 331570 - Anime Vibe; 331573, 331574 - Pattern; 331575, 331577 - Gel Polish; 331576 - Pure Dimensions: vertical 48x68 cm. horizontal 68x48 cm.



## **ADVERTISING BAG Soft Gel Tips**

Catalogue no: 331941 Dimensions: 32x39x17 cm



## **GIFT BAG**

Catalogue no: 331512 - white, 331513 - black Dimensions: 33x24x10 cm



## **PLASTIC BAG**

Catalogue no: 331514 - small, 331515 - medium, 331516 - big

A company bag with a logo, made of LDPE. Dimensions: small-22,5x30 cm; medium-35x40 cm; big-60x50 cm

## **DISPLAYS**

Catalogue no: 330234 - standing Catalogue no: 330235 - hanging

Effective visual communication and an effective way of presenting Victoria Vynn hybrid polishes. Up to 36 bottles can fit on 4 shelves. They organize valuable space on counters, shelves and in display cases.

Dimensions: Width: 28 cm; Height: 48,5 cm







## **COUNTER DISPLAY**

Catalogue no: 330935 - display, 331848 - toper

A compact display for classic and hybrid Victoria Vynn polishes with an interchangeable back.

Display holds 24 pieces.

Dimensions: Width: 30 cm; Height: 21 cm; Depth: 24 cm

## **COLOR CHARTS**

Ready, round chart of Pure Creamy Hybrid polishes





Catalogue no: 331539- no. 01, 331540 - no. 02, 331541 - no. 03, 331542 - no. 04, 331543 - no. 05

They present 36 colors:

chart no. 1 - colors: 001-041

chart no. 2 - colors: 042-104

chart no. 3 - colors: 105-163

chart no. 4 - colors: 164-203

chart no. 5 - colors: 204-241



## **COLOR CHART Gel Polish**

Catalogue no: 331533 - no. 01, 331534 - no. 02, 331535 - no. 03, 331536 - no. 04, 331537 - no.05; 331538 - nr 06; 331839 - nr 07

They present 36 colors:

chart no. 1 – colors: 001-060

chart no. 2 - colors: 061-140

chart no. 3 - colors: 142-207

chart no. 4 - colors: 208-250

chart no. 5 - colors: 251-286

chart no. 6 - colors: 287-322

chart no. 7 - colors: 323-358







## **Universal, empty COLOR CHART**

Catalogue no: 331546- for 20 colors, 331545 - for 36 PURE colors, 331544 - for 36 GEL POLISH colors

Clean charts for self-painting with any Victoria Vynn polish. They have space available for entering numbers and presenting colors according to your own idea.

## **iQ COLOR WHEEL**

Catalogue no: 331288

It presents 36 colors (001 – 036).

## **Build Gel COLOR CHART**

Catalogue no: 331584

Ready Build Gel color chart given in the form of single nails on a stick.







## **Master Gel COLOR CHART**

Catalogue no: 331585

Ready Master Gel color chart given in the form of single nails on a stick.

## Mousse Sculpture Gel COLOR CHART

Catalogue no: 331273

A ready-made Mousse Sculpture Gel color chart, given in the form of single nails on a stick.

## **Bottle Gel COLOR CHART**

Catalogue no: 331615

A ready-made Bottle Gel color chart, given in the form of single nails on a stick.







## Mega Base COLOR CHART

Catalogue no: 330763

Ready Mega Base color chart given in the form of single nails on a stick.

## Mega Base Pastel COLOR CHART

Catalogue no: 332021

Ready Mega Base Pastel color chart given in the form of single nails on a stick.

## **Just Base COLOR CHART**

Catalogue no: 331813

Ready Just Base color chart given in the form of single nails on a stick.



## **Gel Polish Tops COLOR CHART**

Catalogue no: 331586

Ready Gel Polish Tops color chart given in the form of single nails on a stick.



# Express yourself using color!



Check the complete palette of colors on the attached Color Chart or scan the QR code.

www.victoriavynn.com

Victoria Vynn



Vynn Group Sp. z o.o.

ul. Żwirowa 18 05-506 Wilcza Góra Poland

+48 575 999 870 victoriavynn@victoriavynn.com

Victoria Vynn